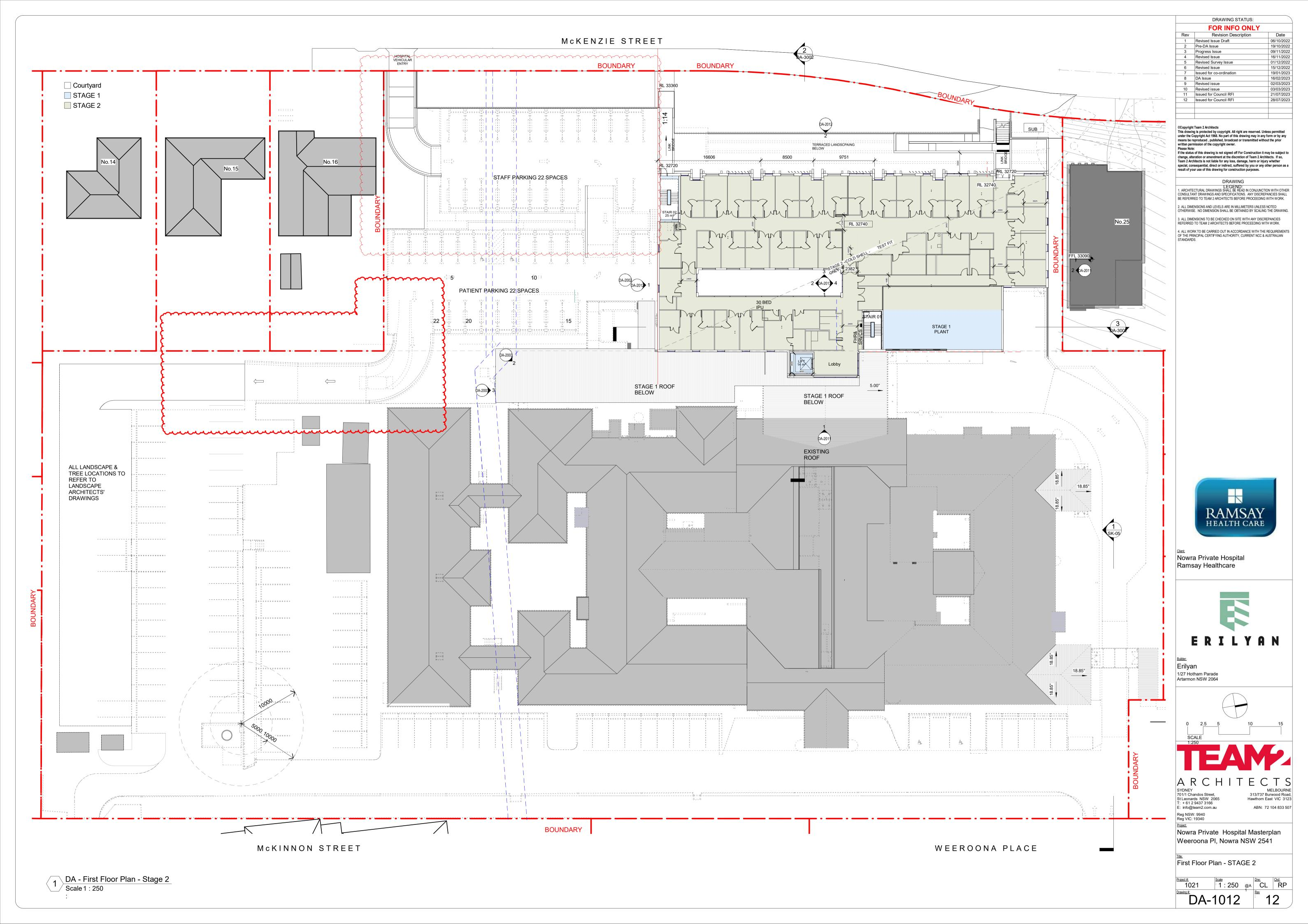


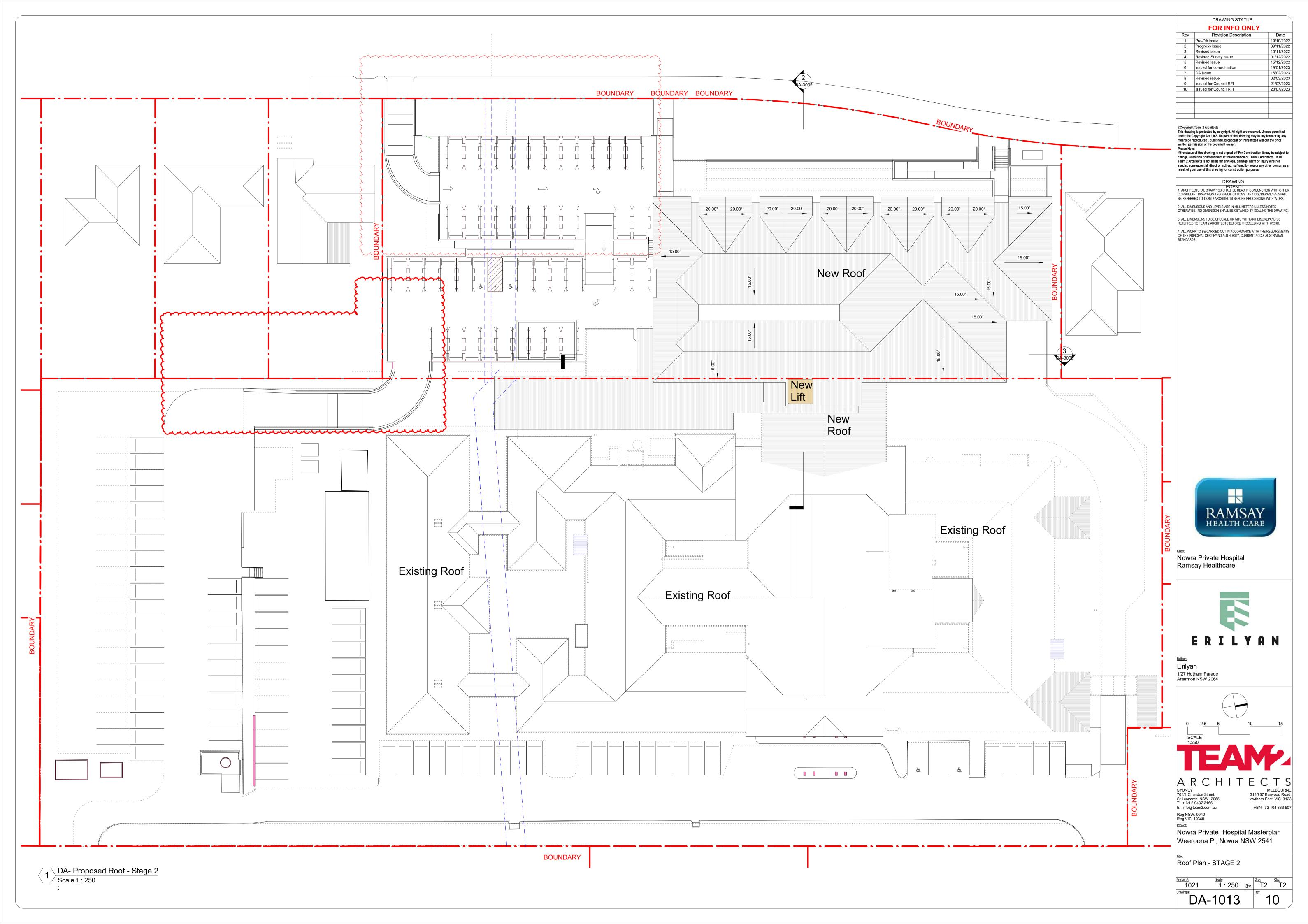
16/11/2022 01/12/2022 15/12/2022 19/01/2023 16/02/2023 21/07/2023

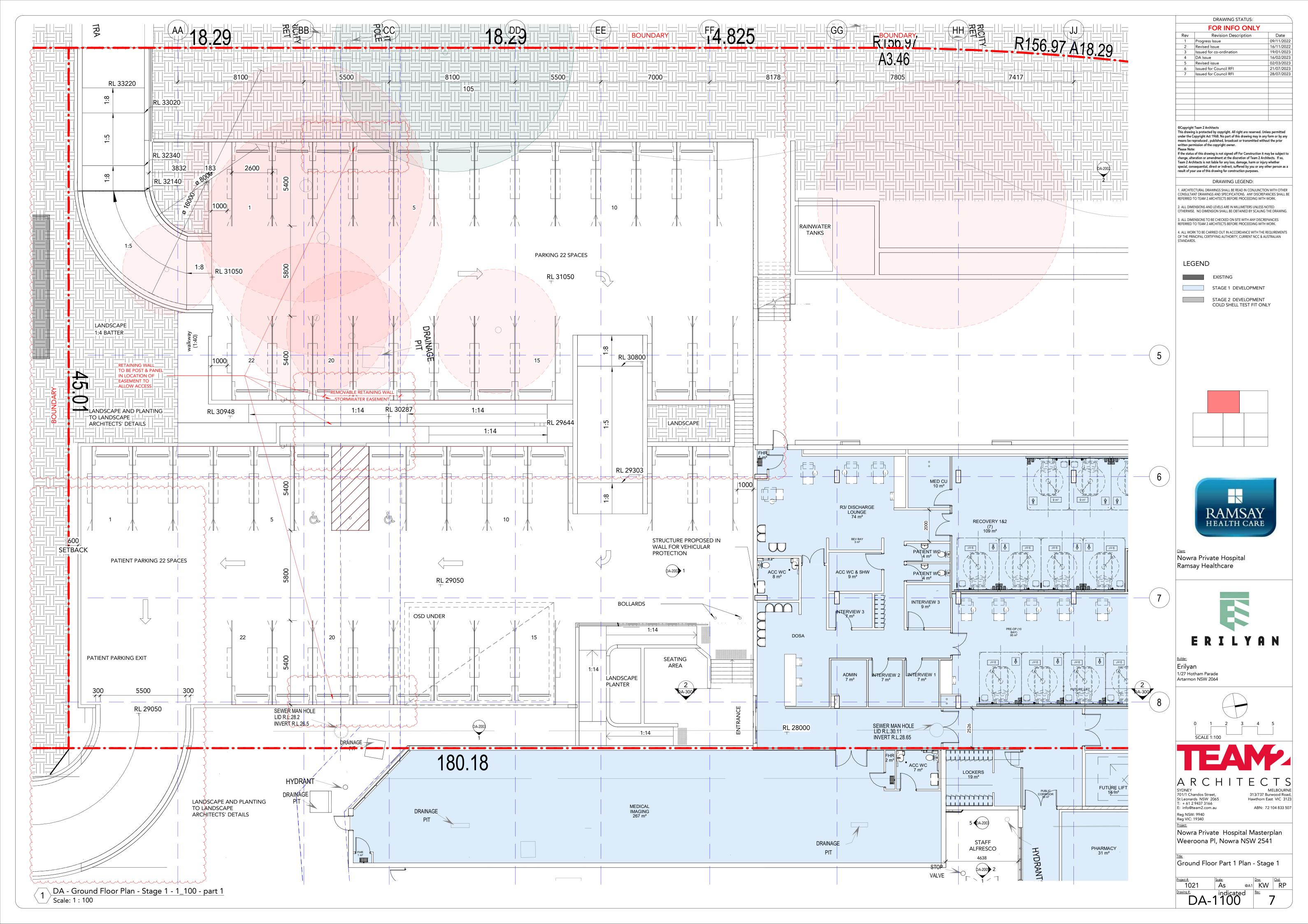
2. ALL DIMENSIONS AND LEVELS ARE IN MILLIMETERS UNLESS NOTED OTHERWISE. NO DIMENSION SHALL BE OBTAINED BY SCALING THE DRAWING 4. ALL WORK TO BE CARRIED OUT IN ACCORDANCE WITH THE REQUIREMENTS OF THE PRINCIPAL CERTIFYING AUTHORITY, CURRENT NCC & AUSTRALIAN

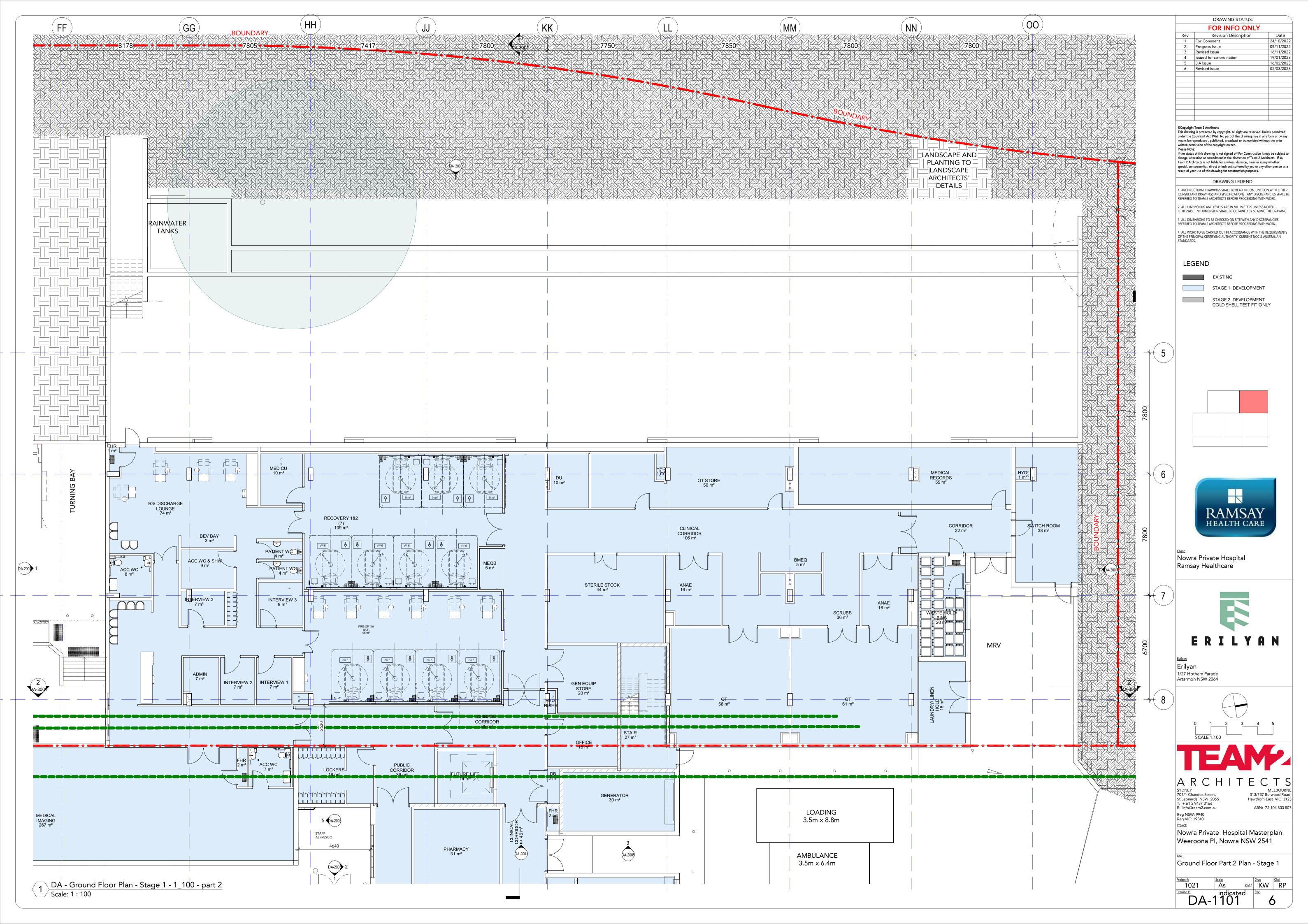
TO BE DEMOLISHED STAGE 1

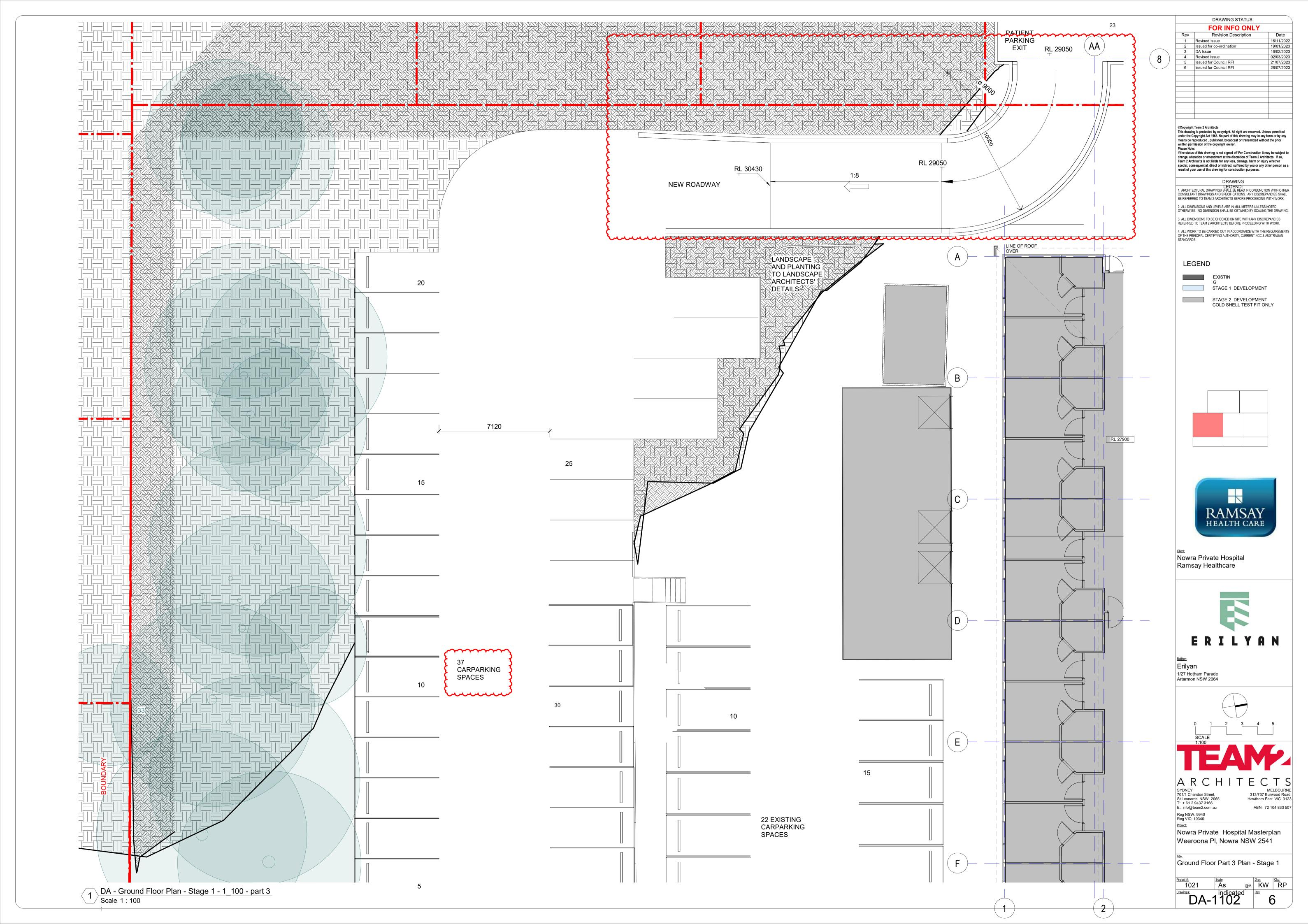
Scale Drw: CL Ckd: RP



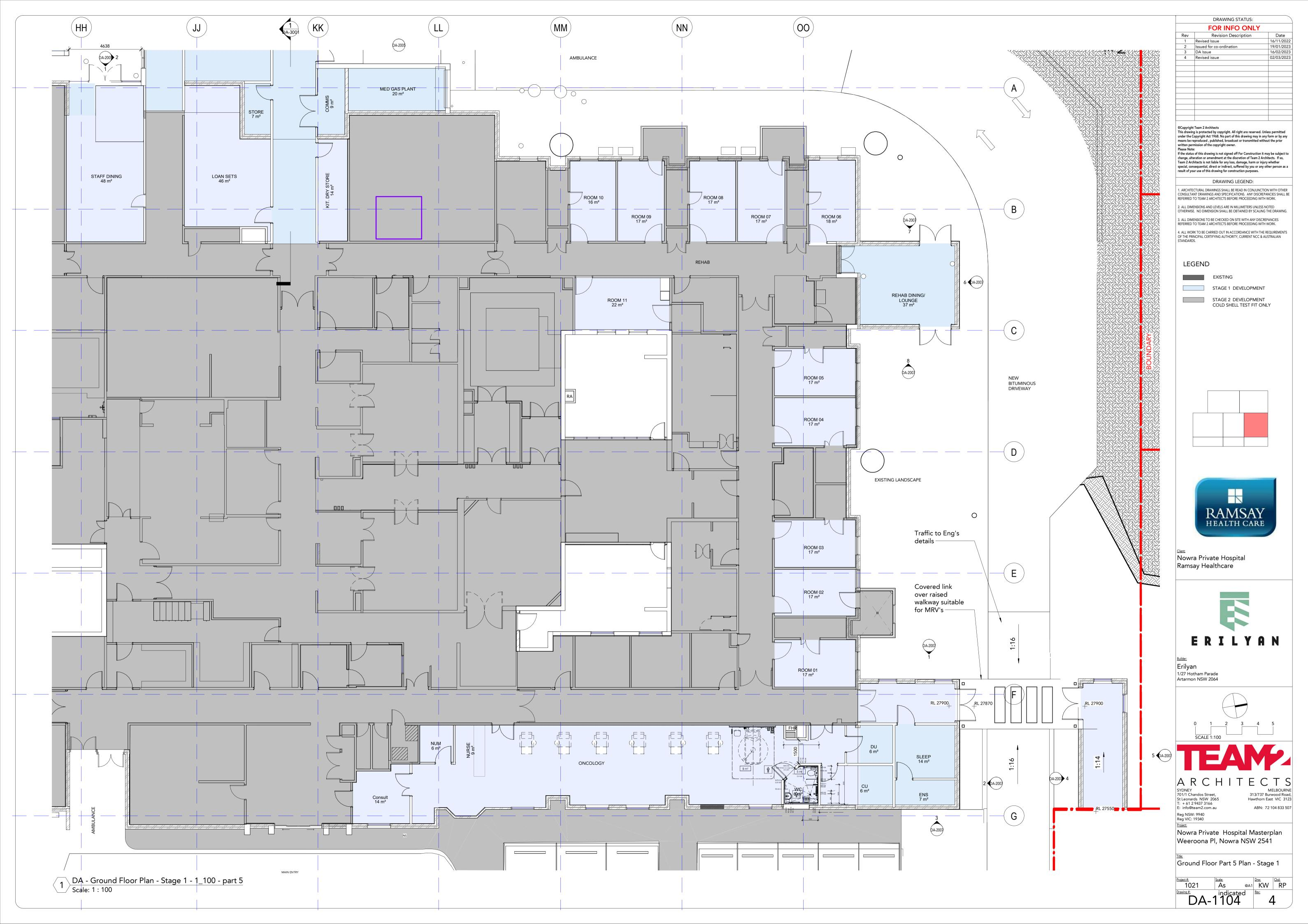


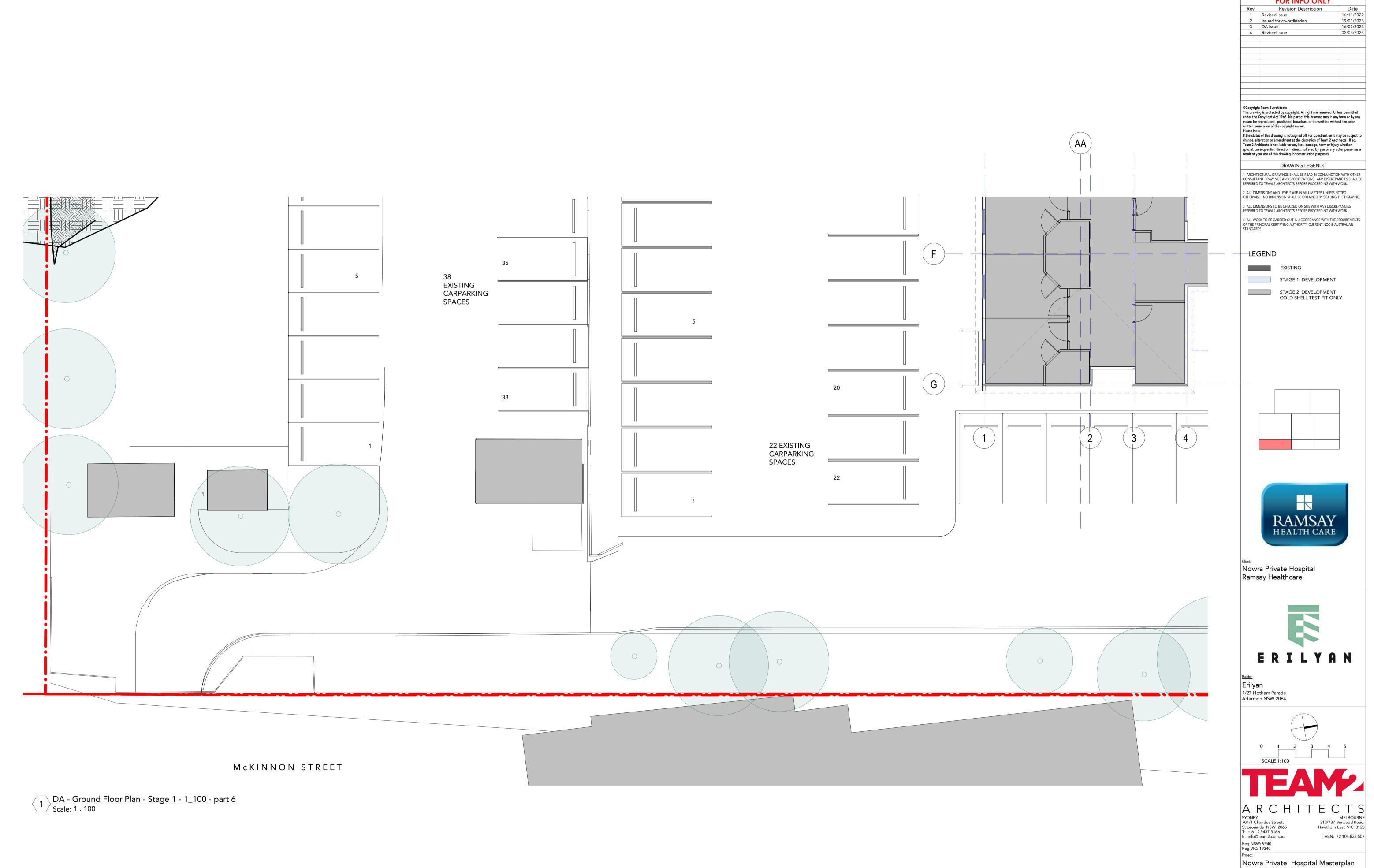








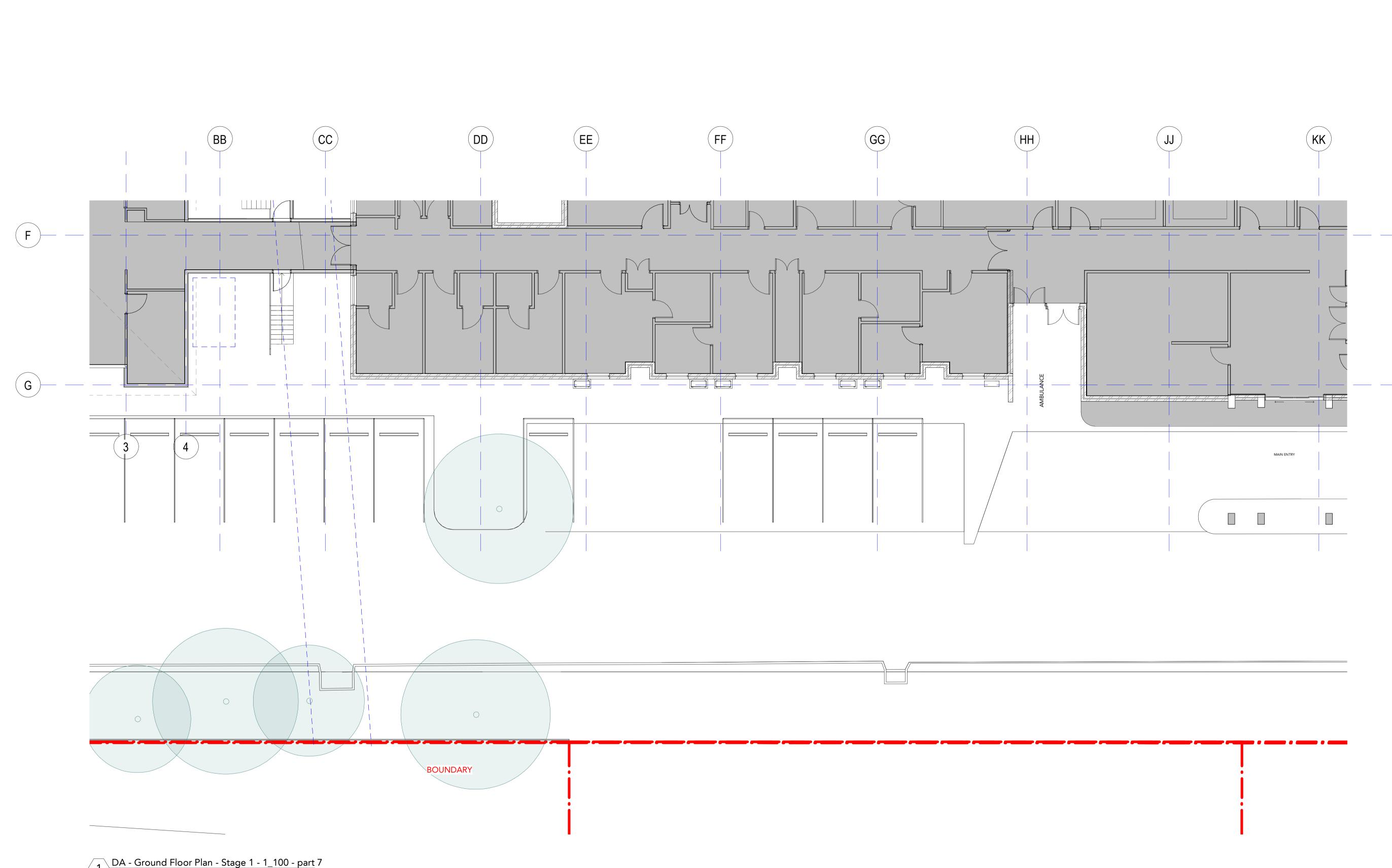




DRAWING STATUS: FOR INFO ONLY

Weeroona Pl, Nowra NSW 2541

Ground Floor Part 6 Plan - Stage 1



DA - Ground Floor Plan - Stage 1 - 1_100 - part 7
Scale: 1 : 100

	DRAWING STATUS:	
	FOR INFO ONLY	
Rev	Revision Description	Date
1	Revised Issue	16/11/2022
2	Issued for co-ordination	19/01/2023
3	DA Issue	16/02/2023
4	Revised issue	02/03/2023

©Copyright Team 2 Architects
This drawing is protected by copyright. All right are reserved. Unless permitted under the Copyright Act 1968. No part of this drawing may in any form or by any means be reproduced, published, broadcast or transmitted without the prior written permission of the copyright owner.
Please Note:
If the status of this drawing is not signed off For Construction it may be subject to change, alteration or amendment at the discretion of Team 2 Architects. If so, Team 2 Architects is not liable for any loss, damage, harm or injury whether special, consequential, direct or indirect, suffered by you or any other person as a result of your use of this drawing for construction purposes.

DRAWING LEGEND:

ARCHITECTURAL DRAWINGS SHALL BE READ IN CONJUNCTION WITH OTHER CONSULTANT DRAWINGS AND SPECIFICATIONS. ANY DISCREPANCIES SHALL BE REFERRED TO TEAM 2 ARCHITECTS BEFORE PROCEEDING WITH WORK.

2. ALL DIMENSIONS AND LEVELS ARE IN MILLIMETERS UNLESS NOTED OTHERWISE. NO DIMENSION SHALL BE OBTAINED BY SCALING THE DRAWING. 3. ALL DIMENSIONS TO BE CHECKED ON SITE WITH ANY DISCREPANCIES REFERRED TO TEAM 2 ARCHITECTS BEFORE PROCEEDING WITH WORK.

4. ALL WORK TO BE CARRIED OUT IN ACCORDANCE WITH THE REQUIREMENTS OF THE PRINCIPAL CERTIFYING AUTHORITY, CURRENT NCC & AUSTRALIAN STANDARDS.

LEGEND

EXISTING

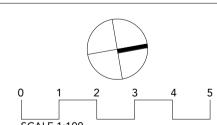
STAGE 1 DEVELOPMENT STAGE 2 DEVELOPMENT COLD SHELL TEST FIT ONLY



Nowra Private Hospital Ramsay Healthcare



Builder:
Erilyan
1/27 Hotham Parade
Artarmon NSW 2064





ARCHITECTS

SYDNEY
701/1 Chandos Street,
St Leonards NSW 2065
T: + 61 2 9437 3166
E: info@team2.com.au

MELBOURNE
313/737 Burwood Road,
Hawthorn East VIC 3123
ABN: 72 104 833 507

Reg NSW: 9940 Reg VIC: 19340

Nowra Private Hospital Masterplan Weeroona Pl, Nowra NSW 2541

Ground Floor Part 7 Plan - Stage 1

@A1 KW RP

DA-1106



DA - Ground Floor Plan - Stage 1 - 1_100 - part 8
Scale: 1:100

DRAWING STATUS: **FOR INFO ONLY** Revision Description 19/01/2023 2 Issued for co-ordination 3 DA Issue 16/02/2023 4 Revised issue

©Copyright Team 2 Architects
This drawing is protected by copyright. All right are reserved. Unless permitted under the Copyright Act 1968. No part of this drawing may in any form or by any means be reproduced, published, broadcast or transmitted without the prior written permission of the copyright owner.
Please Note:
If the status of this drawing is not signed off For Construction it may be subject to change, alteration or amendment at the discretion of Team 2 Architects. If so, Team 2 Architects is not liable for any loss, damage, harm or injury whether special, consequential, direct or indirect, suffered by you or any other person as a result of your use of this drawing for construction purposes.

DRAWING LEGEND:

ARCHITECTURAL DRAWINGS SHALL BE READ IN CONJUNCTION WITH OTHER CONSULTANT DRAWINGS AND SPECIFICATIONS. ANY DISCREPANCIES SHALL BE REFERRED TO TEAM 2 ARCHITECTS BEFORE PROCEEDING WITH WORK.

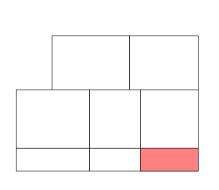
2. ALL DIMENSIONS AND LEVELS ARE IN MILLIMETERS UNLESS NOTED OTHERWISE. NO DIMENSION SHALL BE OBTAINED BY SCALING THE DRAWING. 3. ALL DIMENSIONS TO BE CHECKED ON SITE WITH ANY DISCREPANCIES REFERRED TO TEAM 2 ARCHITECTS BEFORE PROCEEDING WITH WORK.

4. ALL WORK TO BE CARRIED OUT IN ACCORDANCE WITH THE REQUIREMENTS OF THE PRINCIPAL CERTIFYING AUTHORITY, CURRENT NCC & AUSTRALIAN STANDARDS.

LEGEND

EXISTING STAGE 1 DEVELOPMENT

STAGE 2 DEVELOPMENT COLD SHELL TEST FIT ONLY

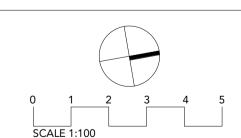




Nowra Private Hospital Ramsay Healthcare



Erilyan 1/27 Hotham Parade Artarmon NSW 2064

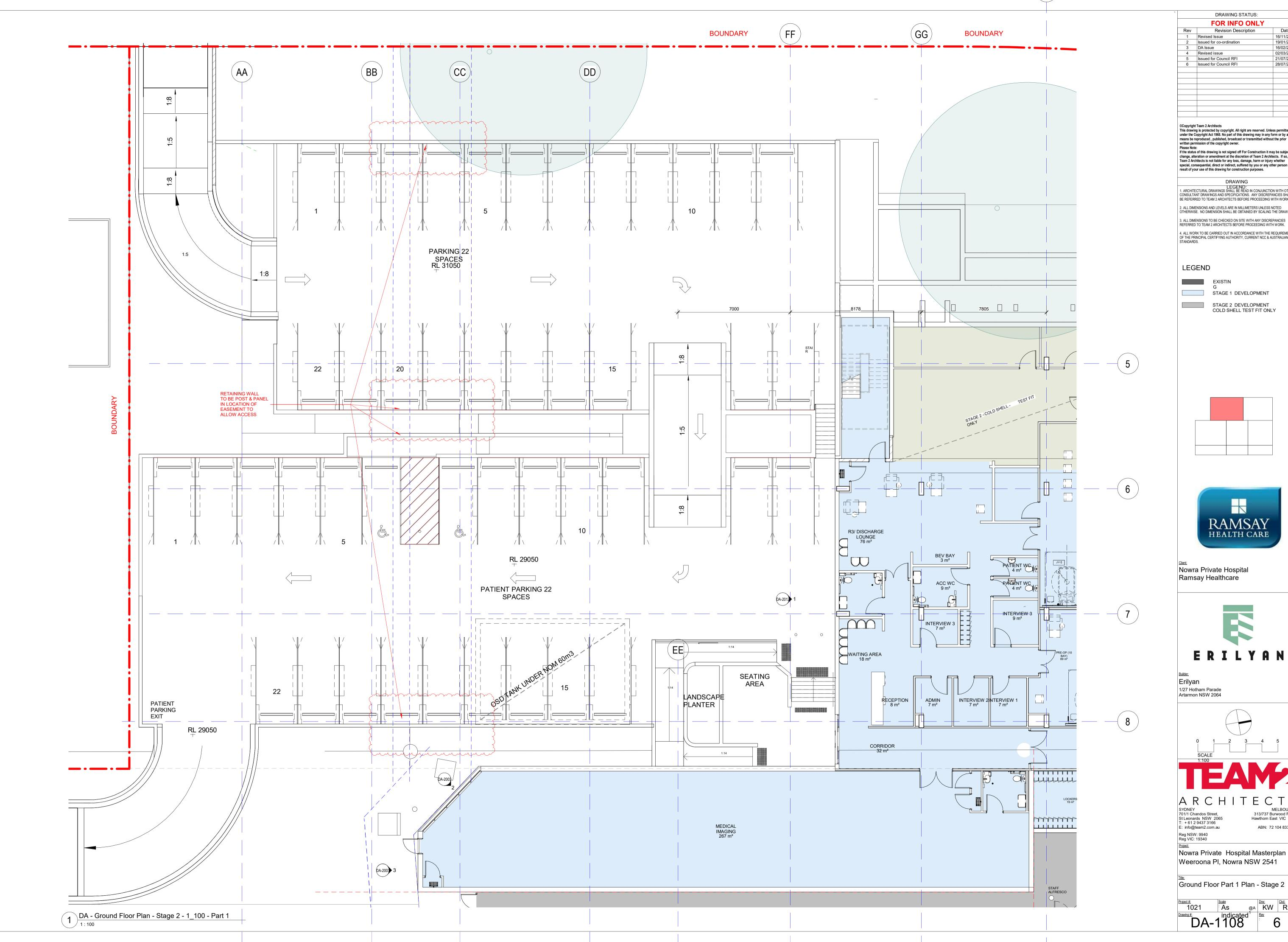




Reg NSW: 9940 Reg VIC: 19340

Nowra Private Hospital Masterplan Weeroona Pl, Nowra NSW 2541

Ground Floor Part 8 Plan - Stage 1



DRAWING STATUS: **FOR INFO ONLY** Revision Description 1 Revised Issue Issued for co-ordination 19/01/2023 DA Issue
 Revised issue
 Issued for Council RFI 16/02/2023 02/03/2023 21/07/2023 6 Issued for Council RFI

©Copyright Team 2 Architects
This drawing is protected by copyright. All right are reserved. Unless permitted under the Copyright Act 1968. No part of this drawing may in any form or by any means be reproduced, published, broadcast or transmitted without the prior written permission of the copyright owner.
Please Note:
If the status of this drawing is not signed off For Construction it may be subject to change, alteration or amendment at the discretion of Team 2 Architects. If so, Team 2 Architects is not liable for any loss, damage, harm or injury whether special, consequential, direct or indirect, suffered by you or any other person as a result of your use of this drawing for construction purposes.

DRAWING

LEGEND:

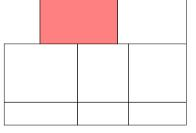
1. ARCHITECTURAL DRAWINGS SHALL BE READ IN CONJUNCTION WITH OTHER CONSULTANT DRAWINGS AND SPECIFICATIONS. ANY DISCREPANCIES SHALL BE REFERRED TO TEAM 2 ARCHITECTS BEFORE PROCEEDING WITH WORK.

2. ALL DIMENSIONS AND LEVELS ARE IN MILLIMETERS UNLESS NOTED OTHERWISE. NO DIMENSION SHALL BE OBTAINED BY SCALING THE DRAWING. 3. ALL DIMENSIONS TO BE CHECKED ON SITE WITH ANY DISCREPANCIES REFERRED TO TEAM 2 ARCHITECTS BEFORE PROCEEDING WITH WORK.

4. ALL WORK TO BE CARRIED OUT IN ACCORDANCE WITH THE REQUIREMENTS OF THE PRINCIPAL CERTIFYING AUTHORITY, CURRENT NCC & AUSTRALIAN STANDARDS.

STAGE 1 DEVELOPMENT

STAGE 2 DEVELOPMENT COLD SHELL TEST FIT ONLY

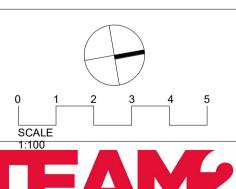




Nowra Private Hospital Ramsay Healthcare



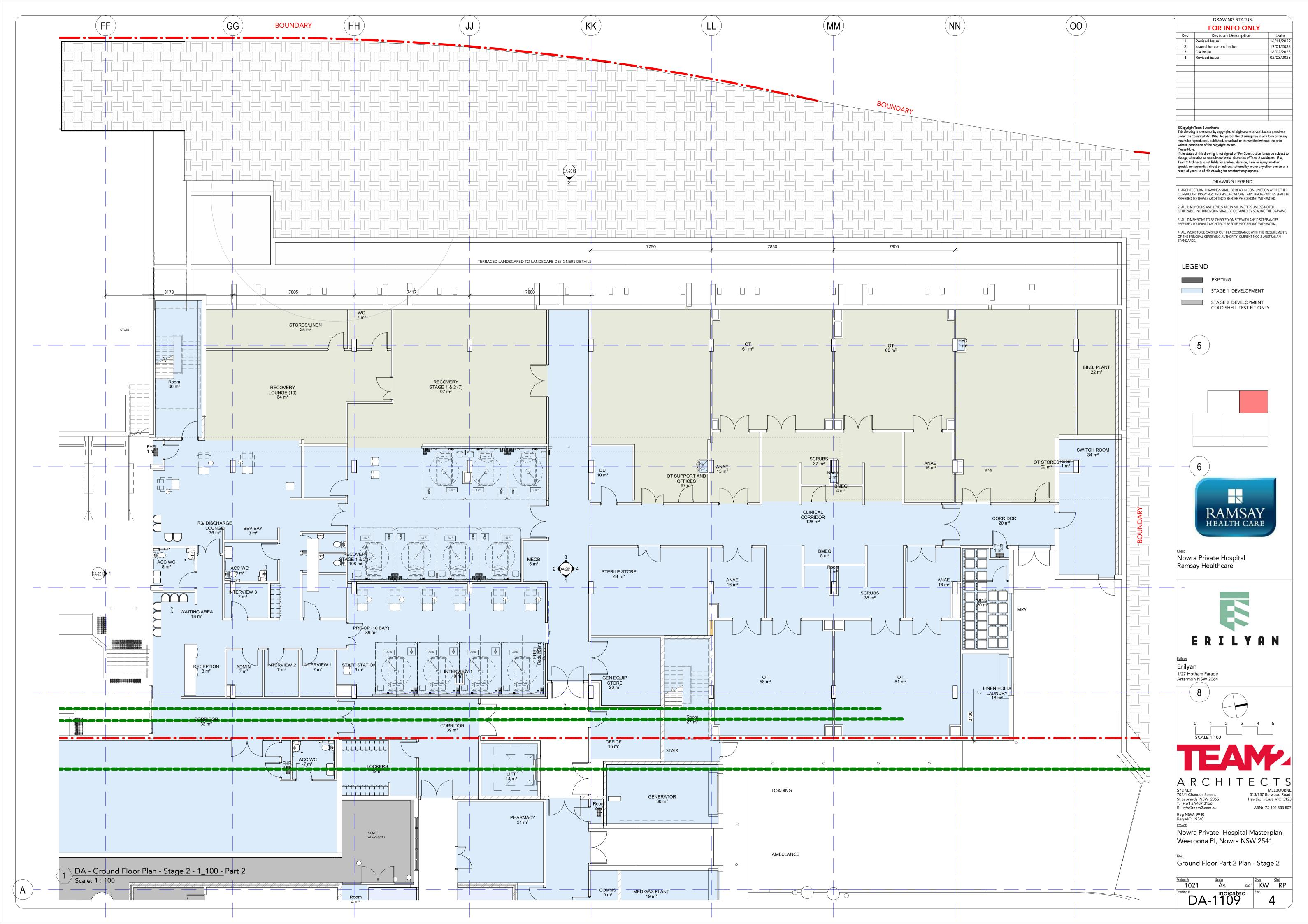
Erilyan 1/27 Hotham Parade Artarmon NSW 2064

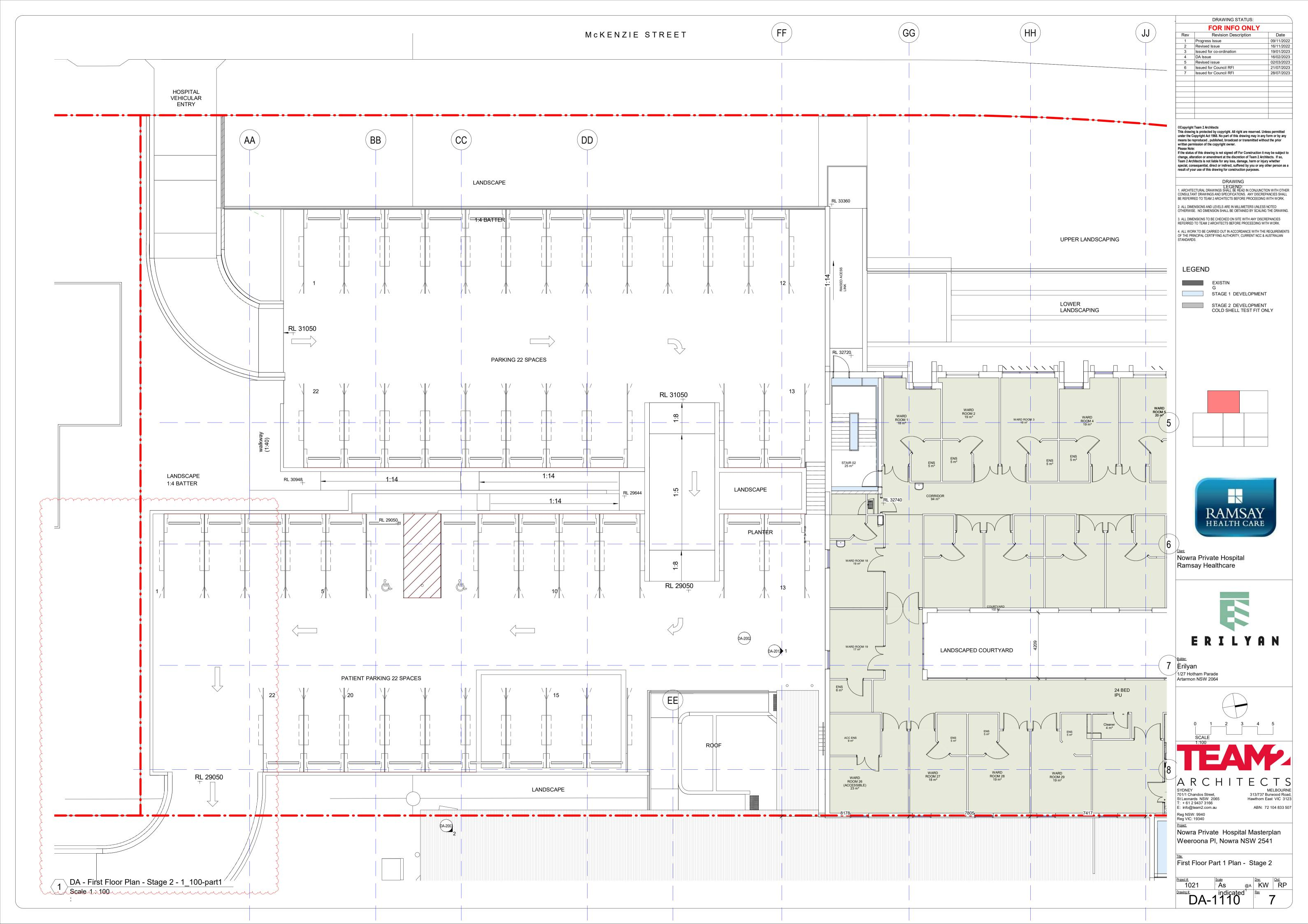


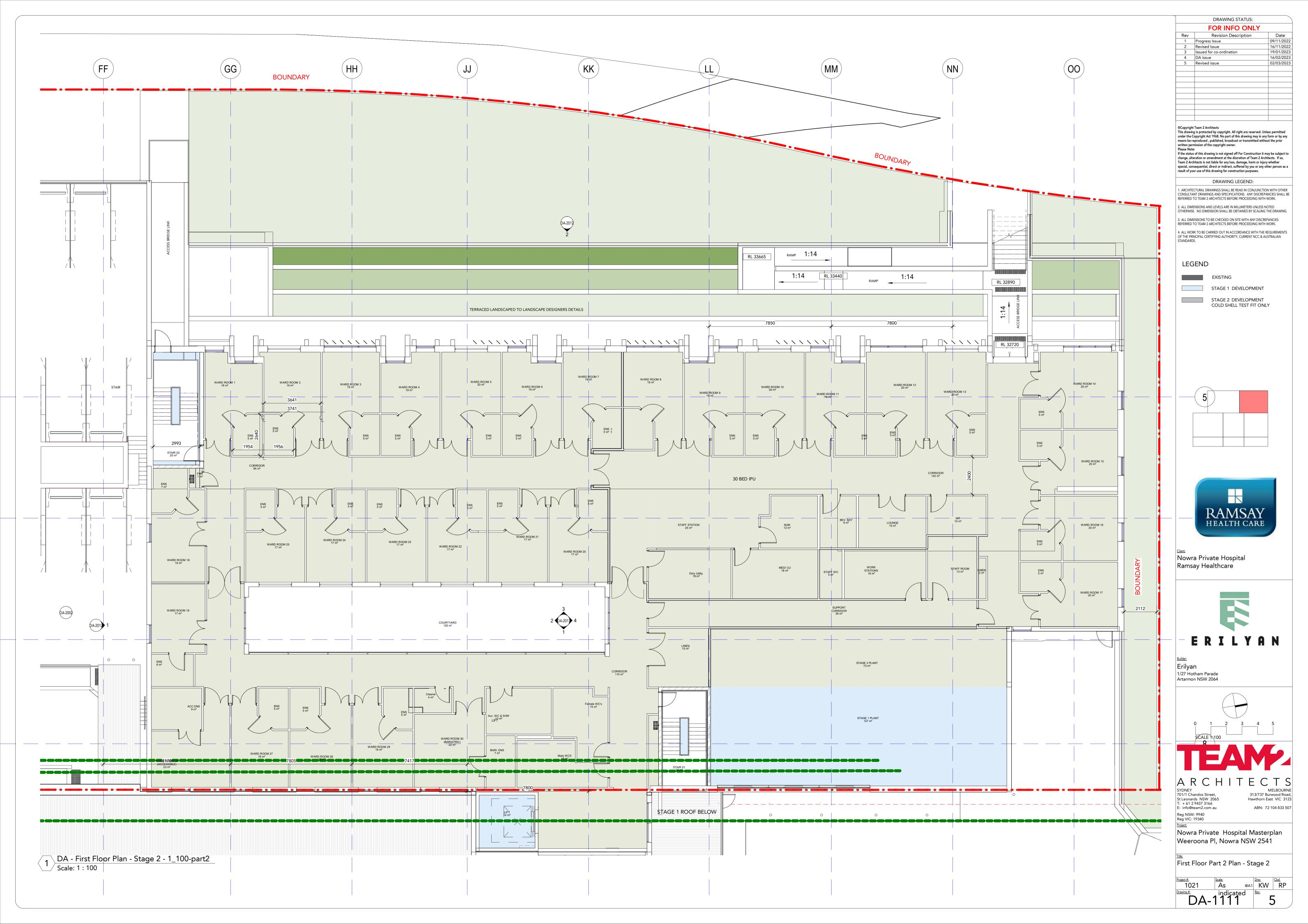
Nowra Private Hospital Masterplan

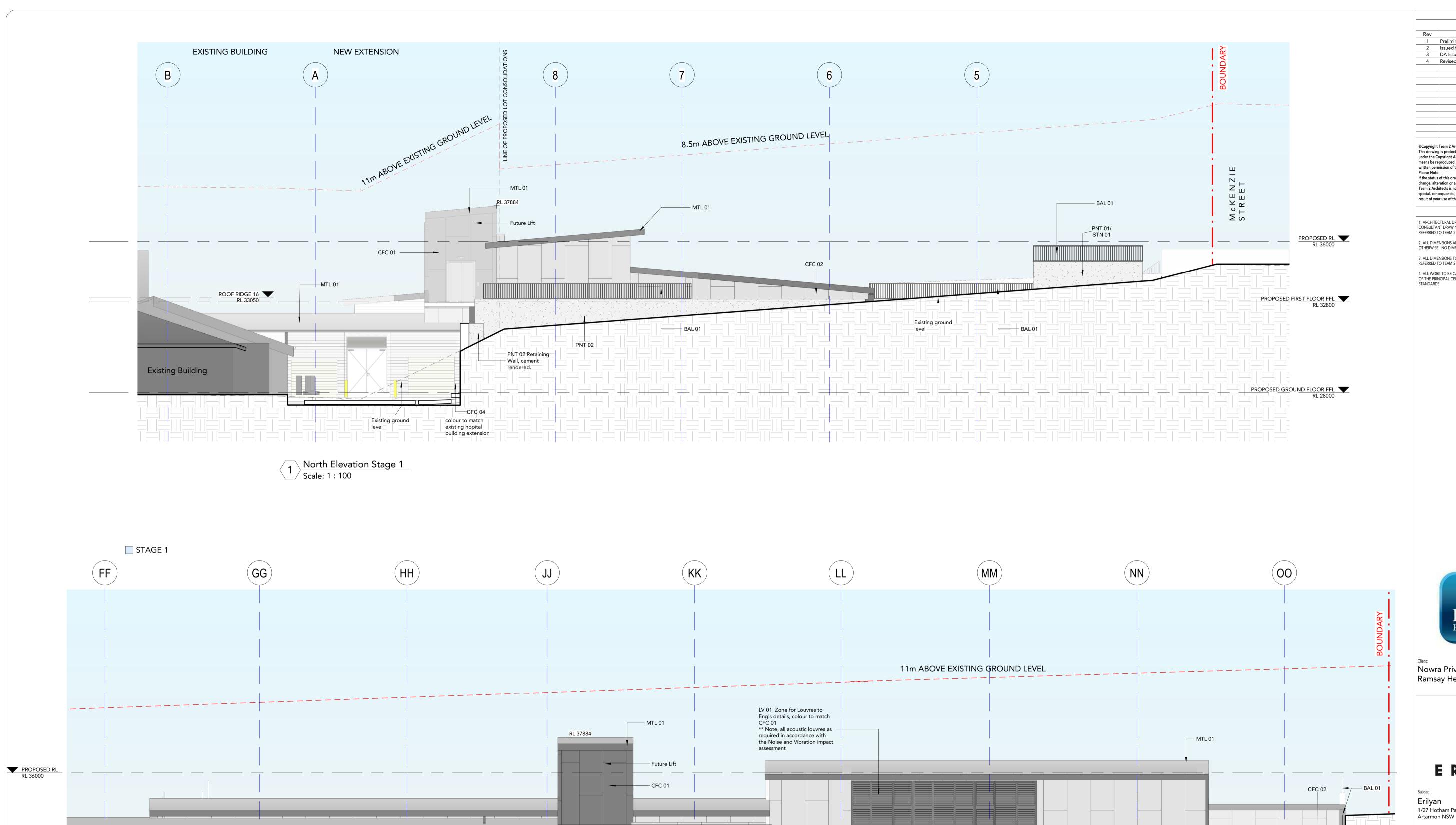
MELBOURNE 313/737 Burwood Road, Hawthorn East VIC 3123

ABN: 72 104 833 507









CFC 04

colour to match existing hopital building extension CFC 01

Existing ground

PROPOSED FIRST FLOOR FFL

PROPOSED GROUND FLOOR FFL

DRAINAGE INVERT R.L RL 24970

Existing ground

East Elevation Stage 1
Scale: 1: 100

DRAWING STATUS: FOR INFO ONLY Revision Description Date 21/12/2022 19/01/2023 1 Preliminary Elevation Issue 2 Issued for co-ordination 3 DA Issue 16/02/2023 4 Revised Issue 06/03/2023 ©Copyright Team 2 Architects
This drawing is protected by copyright. All right are reserved. Unless permitted under the Copyright Act 1968. No part of this drawing may in any form or by any means be reproduced, published, broadcast or transmitted without the prior written permission of the copyright owner.
Please Note:
If the status of this drawing is not signed off For Construction it may be subject to change, alteration or amendment at the discretion of Team 2 Architects. If so, Team 2 Architects is not liable for any loss, damage, harm or injury whether special, consequential, direct or indirect, suffered by you or any other person as a result of your use of this drawing for construction purposes. DRAWING LEGEND: ARCHITECTURAL DRAWINGS SHALL BE READ IN CONJUNCTION WITH OTHER CONSULTANT DRAWINGS AND SPECIFICATIONS. ANY DISCREPANCIES SHALL BE REFERRED TO TEAM 2 ARCHITECTS BEFORE PROCEEDING WITH WORK. 2. ALL DIMENSIONS AND LEVELS ARE IN MILLIMETERS UNLESS NOTED OTHERWISE. NO DIMENSION SHALL BE OBTAINED BY SCALING THE DRAWING. 3. ALL DIMENSIONS TO BE CHECKED ON SITE WITH ANY DISCREPANCIES REFERRED TO TEAM 2 ARCHITECTS BEFORE PROCEEDING WITH WORK. 4. ALL WORK TO BE CARRIED OUT IN ACCORDANCE WITH THE REQUIREMENTS OF THE PRINCIPAL CERTIFYING AUTHORITY, CURRENT NCC & AUSTRALIAN STANDARDS. + RAMSAY HEALTH CARE Nowra Private Hospital Ramsay Healthcare ERILYAN Erilyan 1/27 Hotham Parade Artarmon NSW 2064 SYDNEY 701/1 Chandos Street, St Leonards NSW 2065 T: +61294373166 E: info@team2.com.au MELBOURNE 313/737 Burwood Road, Hawthorn East VIC 3123

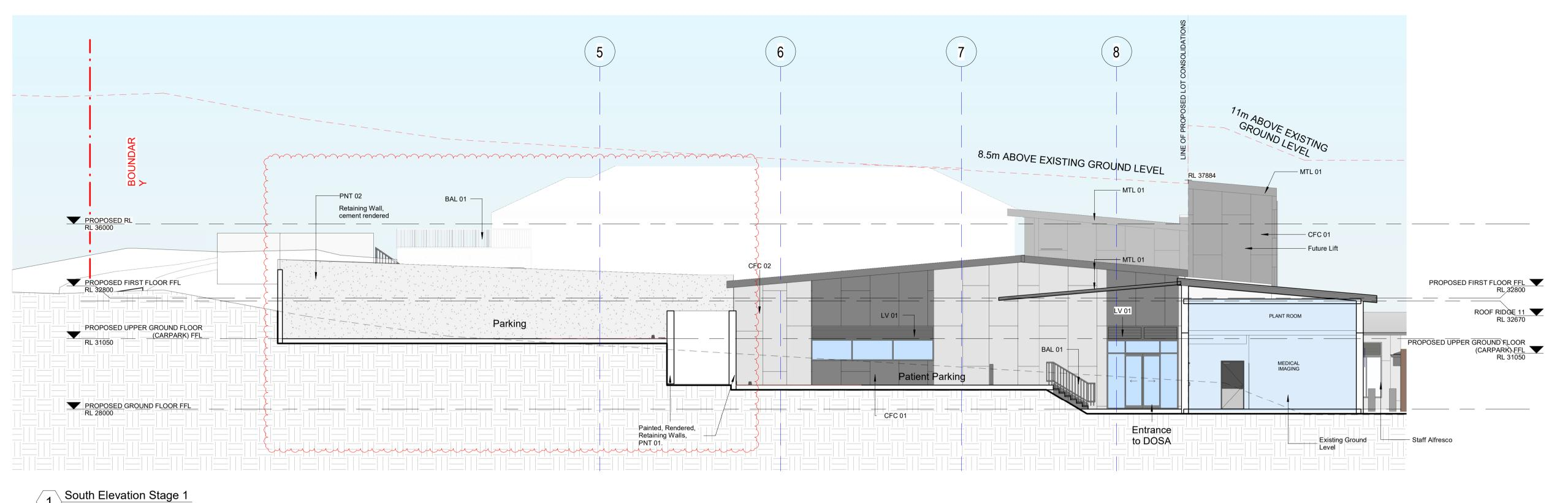
Reg NSW: 9940 Reg VIC: 19340

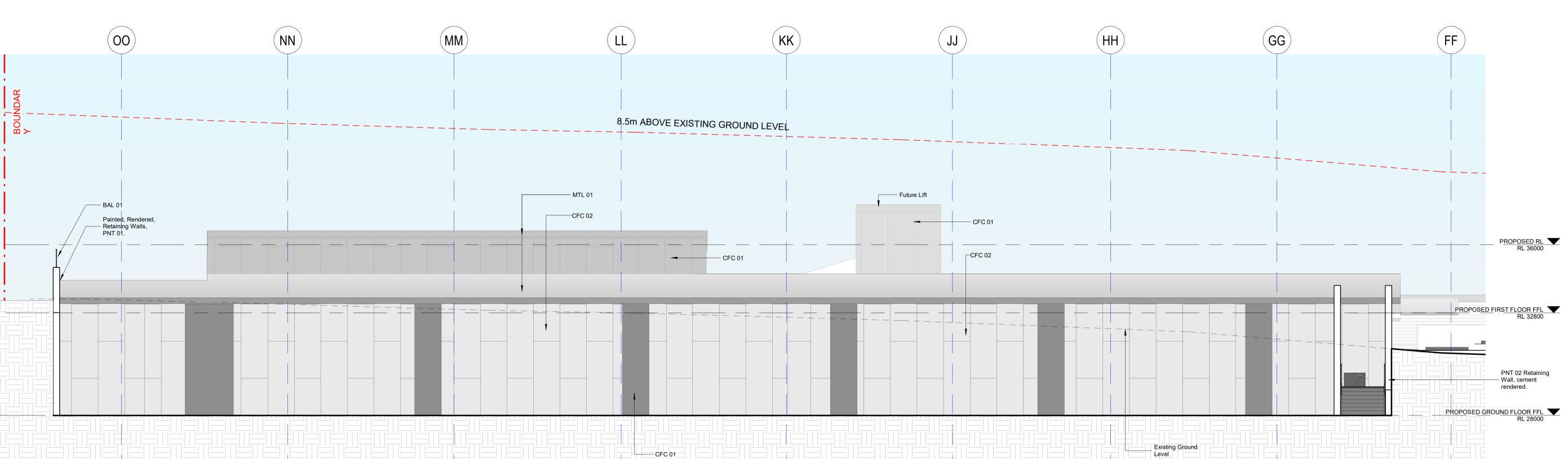
Nowra Private Hospital Masterplan Weeroona Pl, Nowra NSW 2541

ABN: 72 104 833 507

Stage 1 - North/ East Elevation

DA-2001





** Note, all acoustic louvres as required in accordance with the Noise and Vibration impact

assessment

2 McKenzie Street Elevation (West)_Stage 1
Scale 1:100

Scale 1 : 100

STAGE 1

DRAWING STATUS: **FOR INFO ONLY** Date 21/12/2022 19/01/2023 Revision Description Preliminary Elevation Issue 2 Issued for co-ordination
3 DA Issue
4 Revised Issue
5 Issued for Council RFI 16/02/2023 06/03/2023 21/07/2023 6 Issued for Council RFI ©Copyright Team 2 Architects

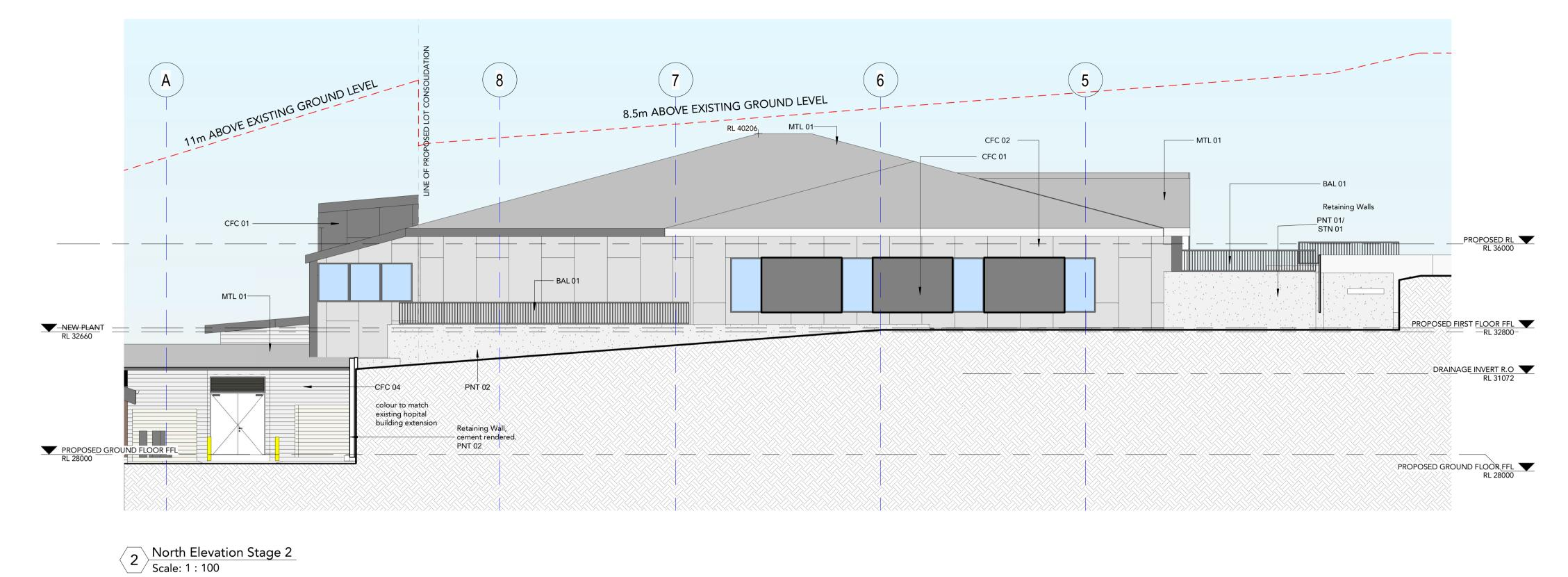
This drawing is protected by copyright. All right are reserved. Unless permitted under the Copyright Act 1968. No part of this drawing may in any form or by any means be reproduced, published, broadcast or transmitted without the prior written permission of the copyright owner.

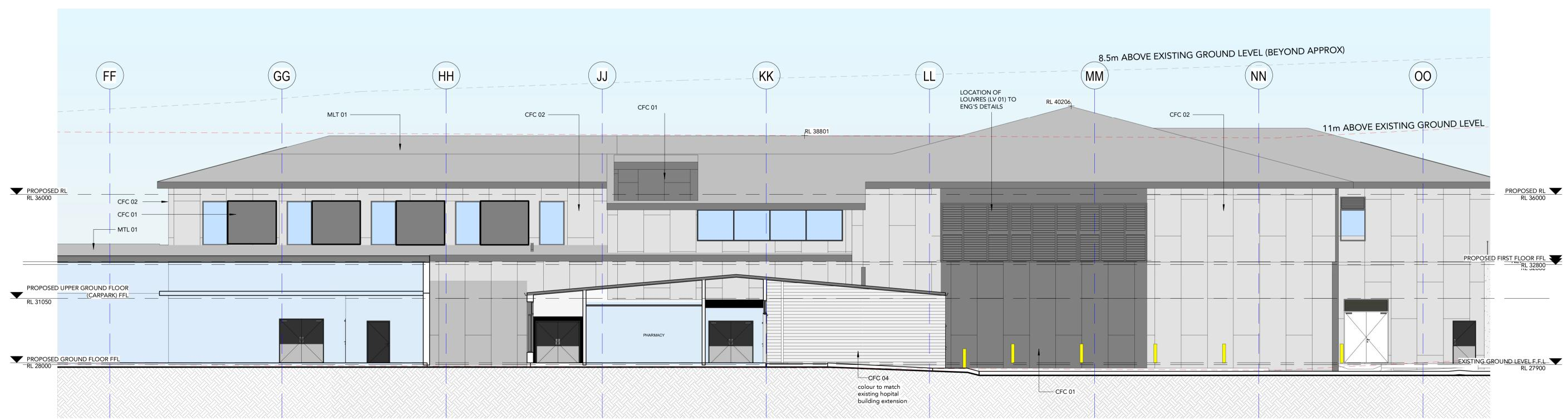
Please Note:

If the status of this drawing is not signed off For Construction it may be subject to change, alteration or amendment at the discretion of Team 2 Architects. If so, Team 2 Architects is not liable for any loss, damage, harm or injury whether special, consequential, direct or indirect, suffered by you or any other person as a special, consequential, direct or indirect, suffered by you or any other person as a result of your use of this drawing for construction purposes. DRAWING LEGEND:

1. ARCHITECTURAL DRAWINGS SHALL BE READ IN CONJUNCTION WITH OTHER CONSULTANT DRAWINGS AND SPECIFICATIONS. ANY DISCREPANCIES SHALL BE REFERRED TO TEAM 2 ARCHITECTS BEFORE PROCEEDING WITH WORK. 2. ALL DIMENSIONS AND LEVELS ARE IN MILLIMETERS UNLESS NOTED OTHERWISE. NO DIMENSION SHALL BE OBTAINED BY SCALING THE DRAWING. 3. ALL DIMENSIONS TO BE CHECKED ON SITE WITH ANY DISCREPANCIES REFERRED TO TEAM 2 ARCHITECTS BEFORE PROCEEDING WITH WORK. 4. ALL WORK TO BE CARRIED OUT IN ACCORDANCE WITH THE REQUIREMENTS OF THE PRINCIPAL CERTIFYING AUTHORITY, CURRENT NCC & AUSTRALIAN STANDARDS. RAMSAY HEALTH CARE Nowra Private Hospital Ramsay Healthcare ERILYAN 1/27 Hotham Parade Artarmon NSW 2064 SYDNEY 701/1 Chandos Street, St Leonards NSW 2065 T: + 61 2 9437 3166 MELBOURNE 313/737 Burwood Road, Hawthorn East VIC 3123 ABN: 72 104 833 507 E: info@team2.com.au Reg NSW: 9940 DRAINAGE INVERT R.L RL 24970 Nowra Private Hospital Masterplan Weeroona PI, Nowra NSW 2541

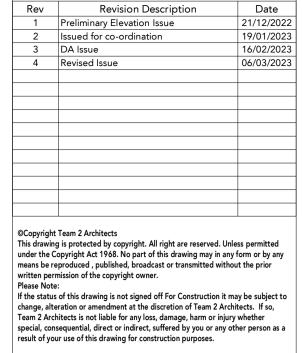
Ittle:
Stage 1 - South/ West Elevation





East Elevation Stage 2
Scale: 1: 100

Existing STAGE 1



DRAWING STATUS: FOR INFO ONLY Revision Description

DRAWING LEGEND:

ARCHITECTURAL DRAWINGS SHALL BE READ IN CONJUNCTION WITH OTHER CONSULTANT DRAWINGS AND SPECIFICATIONS. ANY DISCREPANCIES SHALL BE REFERRED TO TEAM 2 ARCHITECTS BEFORE PROCEEDING WITH WORK.

2. ALL DIMENSIONS AND LEVELS ARE IN MILLIMETERS UNLESS NOTED OTHERWISE. NO DIMENSION SHALL BE OBTAINED BY SCALING THE DRAWING.

3. ALL DIMENSIONS TO BE CHECKED ON SITE WITH ANY DISCREPANCIES REFERRED TO TEAM 2 ARCHITECTS BEFORE PROCEEDING WITH WORK.

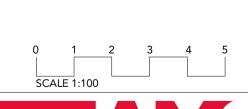
4. ALL WORK TO BE CARRIED OUT IN ACCORDANCE WITH THE REQUIREMENTS OF THE PRINCIPAL CERTIFYING AUTHORITY, CURRENT NCC & AUSTRALIAN STANDARDS.



Nowra Private Hospital Ramsay Healthcare



Erilyan 1/27 Hotham Parade Artarmon NSW 2064



SYDNEY 701/1 Chandos Street, St Leonards NSW 2065 T: +61294373166 E: info@team2.com.au

MELBOURNE 313/737 Burwood Road, Hawthorn East VIC 3123 ABN: 72 104 833 507

Reg NSW: 9940 Reg VIC: 19340


Nowra Private Hospital Masterplan Weeroona Pl, Nowra NSW 2541

Stage 2 - North/ East Elevation


Scale: 1: 100 @A1 KW RP

DA-2011









WIN 01: GENERAL GLAZING AND INTEGRATED LOUVRE SYSTEM



CFC 04: BEIGE CLADDING TO MATCH EXISTING



MCS 01: BEIGE PERFORATED METAL SCREENS



CFC 03: TIMBER LOOK CFC CLADDING

MTL 01: LYSAGHT METAL DECK ROOFING. LIGHT COLOUR




BAL 01: GENERAL EXTERNAL BALUSTRADES AND FENCING



STN 01: STONE LOOK FEATURE LANDSCAPE WALLS



PNT 02: GENERAL PAINT COLOUR 2 AND METAL. COLOUR. Choarcoal Colour.



MCS 02: MATT METALLIC FINISH. Dark Bronze colour

Erilyan 1/27 Hotham Parade Artarmon NSW 2064
0 1 2 3 4 5 SCALE 1:100

DRAWING STATUS: **PRELIMINARY** Revision Description

©Copyright Team 2 Architects

This drawing is protected by copyright. All right are reserved. Unless permitted under the Copyright Act 1968. No part of this drawing may in any form or by any means be reproduced, published, broadcast or transmitted without the prior written permission of the copyright owner. Please Note: If the status of this drawing is not signed off For Construction it may be subject to change, alteration or amendment at the discretion of Team 2 Architects. If so, Team 2 Architects is not liable for any loss, damage, harm or injury whether special, consequential, direct or indirect, suffered by you or any other person as a result of your use of this drawing for construction purposes.

DRAWING LEGEND:

1. Architectural drawings shall be read in conjunction with other consultant drawings and specifications. Any discrepancies shall be referred to team 2 architects before proceeding with work.

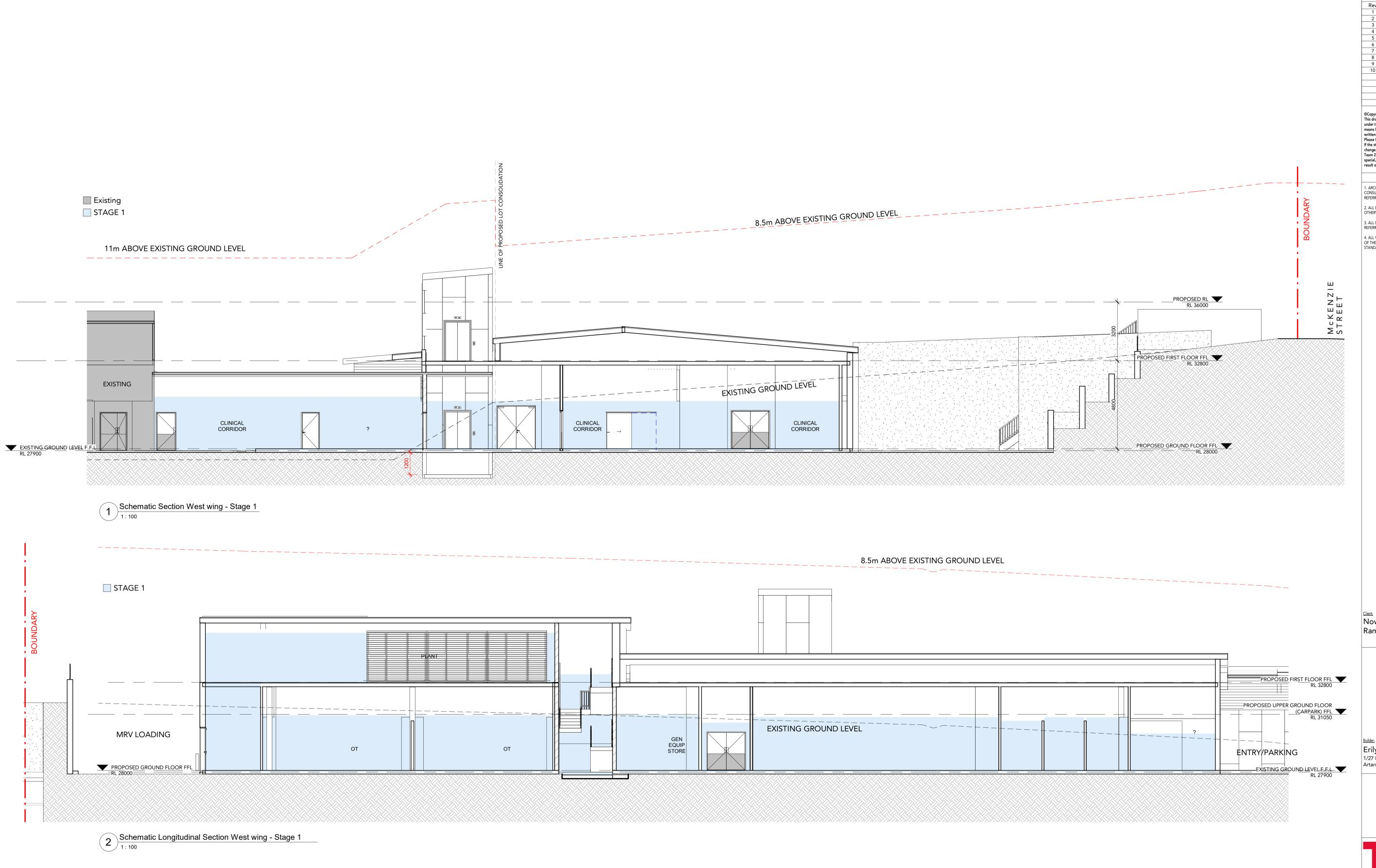
2. All dimensions and levels are in millimeters unless noted otherwise. No dimension shall be obtained by scaling the drawing.

3. All dimensions to be checked on site with any discrepancies referred to team 2 architects before proceeding with work.

4. All work to be carried out in accordance with the requirements of the principal certifying authority, current ncc & australian standards.

0 1 2 SCALE 1:100	3 4 5				
TE					
ARCHI SYDNEY 701/1 Chandos Street, St Leonards NSW 2065 T: +61 2 9437 3166 E: info@team2.com.au Reg NSW: 9940	TECTS MELBOURNE Suite 204/9-11 Claremont Street, South Yarra VIC 3141 ABN: 72 104 833 507 Reg Vic: 19340				
Project: Nowra Private How Weeroona Pl, Now	spital Masterplan				

		,			
CLIENT SIGN OFF					
Signature:	<u>Title:</u>				
	External F	inishes Bo	ard		
Name:	Project #:	Scale:		Drw:	Ckd:
	1021		@A1	Autho	thec
Date:	Drawing #:			Rev:	
Date:		3000))



DRAWING STATUS: **FOR INFO ONLY** Revision Description 1 Revised Issue Draft 2 Footprint Diagram Set 3 Pre-DA Issue 18/10/2022 19/10/2022 4 Revised Issue 16/11/2022 5 Revised Survey Issue 01/12/2022 6 Revised Issue 7 Preliminary Elevation Issue 15/12/2022 21/12/2022 8 Issued for co-ordination
9 DA Issue
10 Revised Issue 19/01/2023 16/02/2023

©Copyright Team 2 Architects
This drawing is protected by copyright. All right are reserved. Unless permitted under the Copyright Act 1968. No part of this drawing may in any form or by any means be reproduced, published, broadcast or transmitted without the prior written permission of the copyright owner.
Please Note:
If the status of this drawing is not signed off For Construction it may be subject to change, alteration or amendment at the discretion of Team 2 Architects. If so, Team 2 Architects is not liable for any loss, damage, harm or injury whether special, consequential, direct or indirect, suffered by you or any other person as a result of your use of this drawing for construction purposes.

DRAWING LEGEND:

ARCHITECTURAL DRAWINGS SHALL BE READ IN CONJUNCTION WITH OTHER CONSULTANT DRAWINGS AND SPECIFICATIONS. ANY DISCREPANCIES SHALL BE REFERRED TO TEAM 2 ARCHITECTS BEFORE PROCEEDING WITH WORK.

2. ALL DIMENSIONS AND LEVELS ARE IN MILLIMETERS UNLESS NOTED OTHERWISE. NO DIMENSION SHALL BE OBTAINED BY SCALING THE DRAWING.

3. ALL DIMENSIONS TO BE CHECKED ON SITE WITH ANY DISCREPANCIES REFERRED TO TEAM 2 ARCHITECTS BEFORE PROCEEDING WITH WORK.

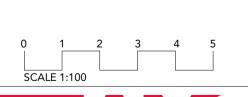
4. ALL WORK TO BE CARRIED OUT IN ACCORDANCE WITH THE REQUIREMENTS OF THE PRINCIPAL CERTIFYING AUTHORITY, CURRENT NCC & AUSTRALIAN STANDARDS.



Nowra Private Hospital Ramsay Healthcare



Erilyan 1/27 Hotham Parade Artarmon NSW 2064





SYDNEY 701/1 Chandos Street, St Leonards NSW 2065 T: +61294373166 E: info@team2.com.au

MELBOURNE 313/737 Burwood Road, Hawthorn East VIC 3123 ABN: 72 104 833 507

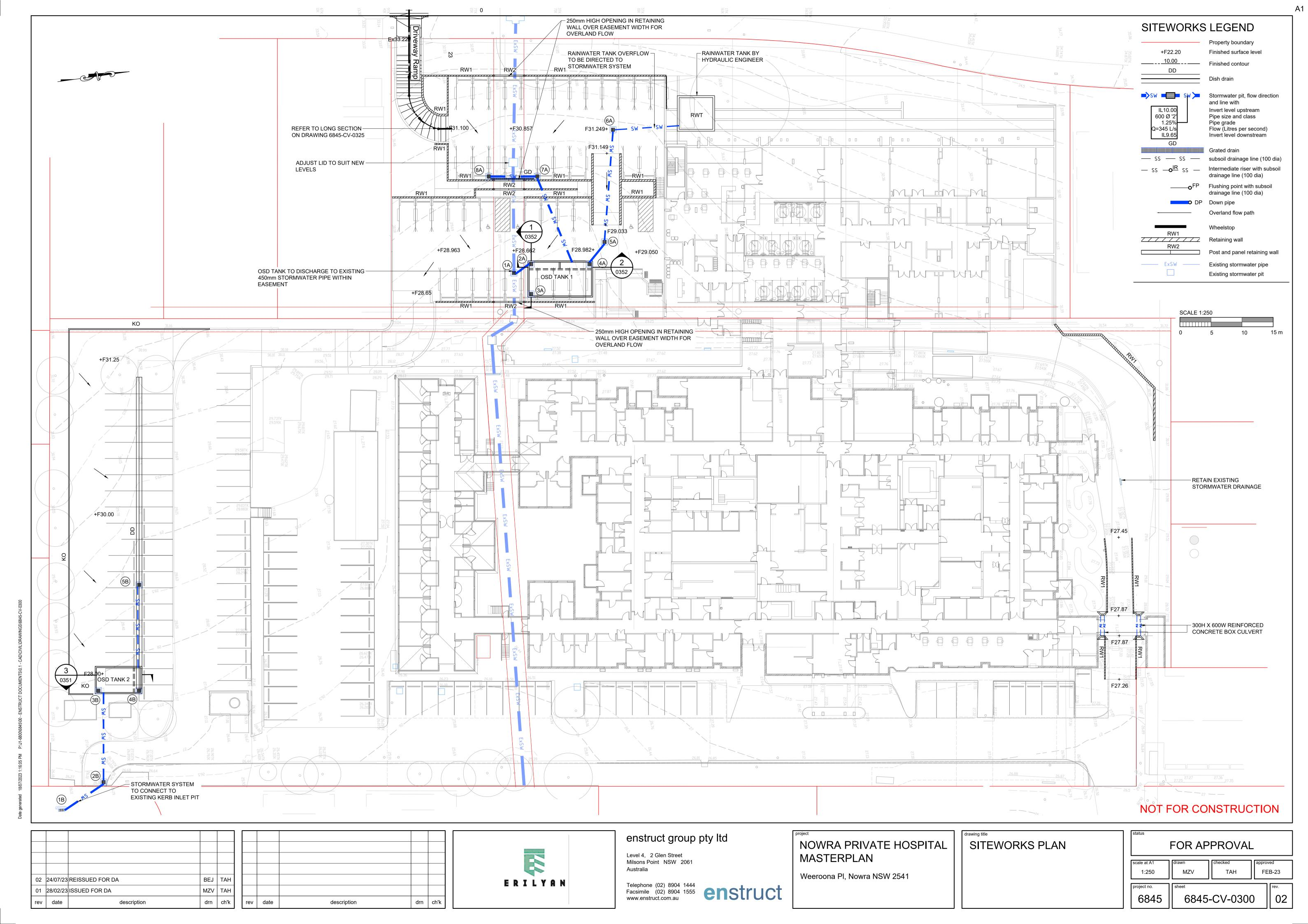
Reg NSW: 9940 Reg VIC: 19340

Nowra Private Hospital Masterplan Weeroona Pl, Nowra NSW 2541

Sections - Stage 1

 Project #:
 1021
 Scale:
 1 : 100 @A1
 Drw:
 CL
 RP



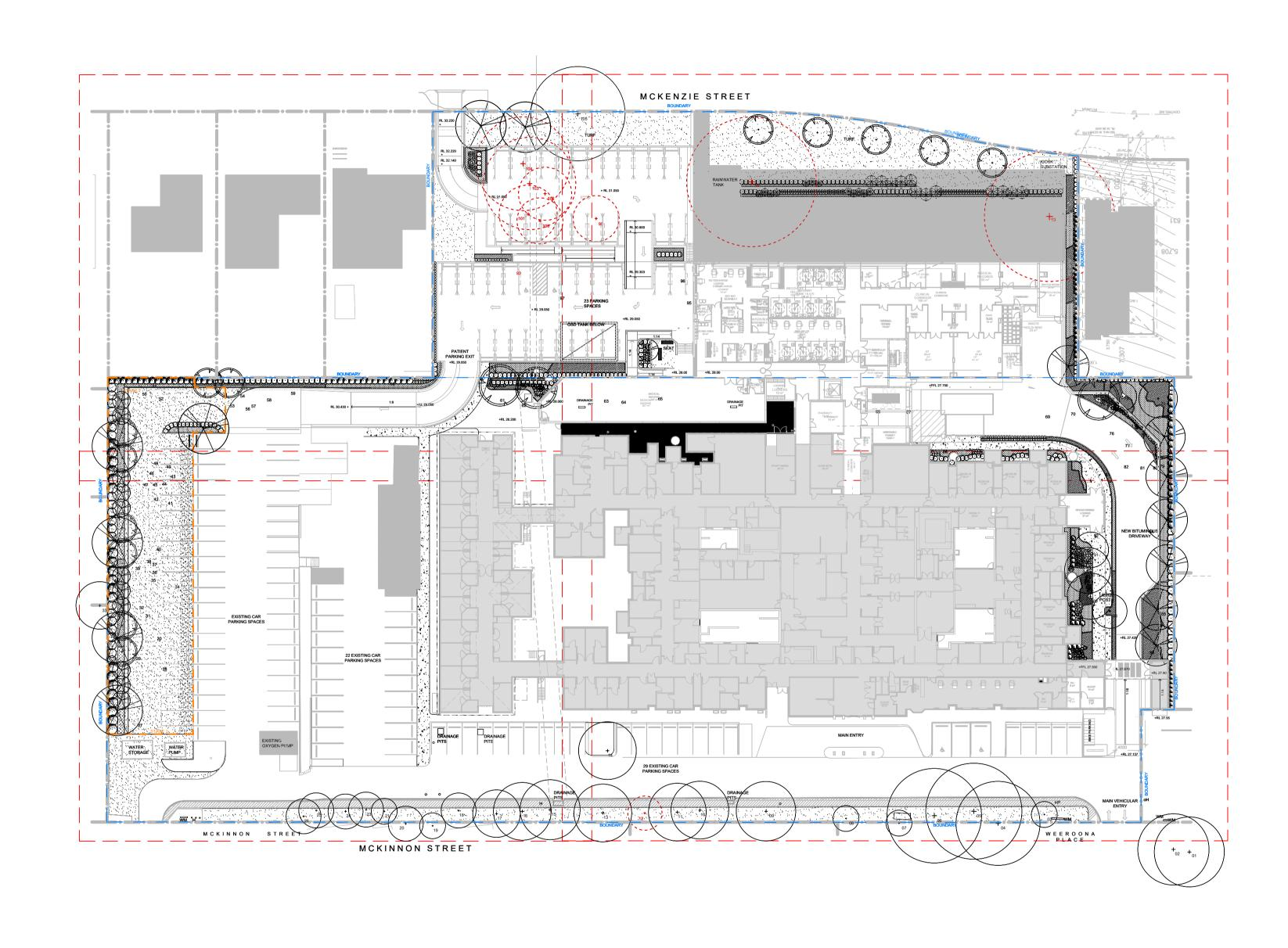


Nowra Private Hospital Weeroona Place, Nowra NSW 2541

Development Application

Drawing Schedule

Drawing Number	Drawing Title	Scale
000	Coversheet	N/A
001	Stage 1 - Tree management plan	1:300
002	Stage 2 - Tree management plan	1:300
100	Stage 1 - Overall Landscape plan	1:250
101	Stage 1 - Landscape plan - 01	1:150
102	Stage 1 - Landscape plan - 02	1:150
103	Stage 1 - Landscape plan - 03	1:150
104	Stage 1 - Landscape plan - 04	1:150
200	Stage 2 - Overall Landscape plan	1:250
201	Stage 2 - Landscape plan - 01	1:150
202	Stage 2 - Landscape plan - 02	1:150
203	Stage 2 - Landscape plan - 03	1:150
220	Stage 2 - Overall Landscape plan - Level 1	1:250
221	Stage 2 - Landscape plan - Level 1	1:150
500	Landscape specification notes and Plant schedule	N/A
501	Landscape details	As shown



Site Plan | 1:500

NOT FOR CONSTRUCTION

© 2023 Site Image (NSW) Pty Ltd ABN 44 801 262 380 as agent for Site Image NSW Partnership. All rights reserved. This drawing is copyright and shall not be reproduced or copied in any form or by any means (graphic, electronic or mechanical including photocopy) without the written permission of Site Image (NSW) Pty Ltd Any license, expressed or implied, to use this document for any purpose what so ever is restricted to the terms of the written agreement between Site Image (NSW) Pty Ltd and the instructing

The contractor shall check and verify all work on site (including work by others) before commencing the landscape installation. Any discrepancies are to be reported to the Project Manager or Landscape Architect prior to commencing work. Do not scale this drawing. Any required dimensions not shown shall be referred to the Landscape Architect for confirmation.

G For Approval
F For Approval
E For Approval
D For Approval
C For Approval
B Preliminary
A Preliminary
Issue Revision Description

MJW RS 31.07.2023 MJW RS 13.07.2023 MJW RS 03.03.2023 MJW RS 24.02.2023 EN RS 20.02.2023 EN RS 30.01.2023 EN RS 16.01.2023

Drawn Check Date

Legend

Key Plan



Fax: (61 2) 9698 2877

Nowra Private Hospital
Ramsay Healthcare

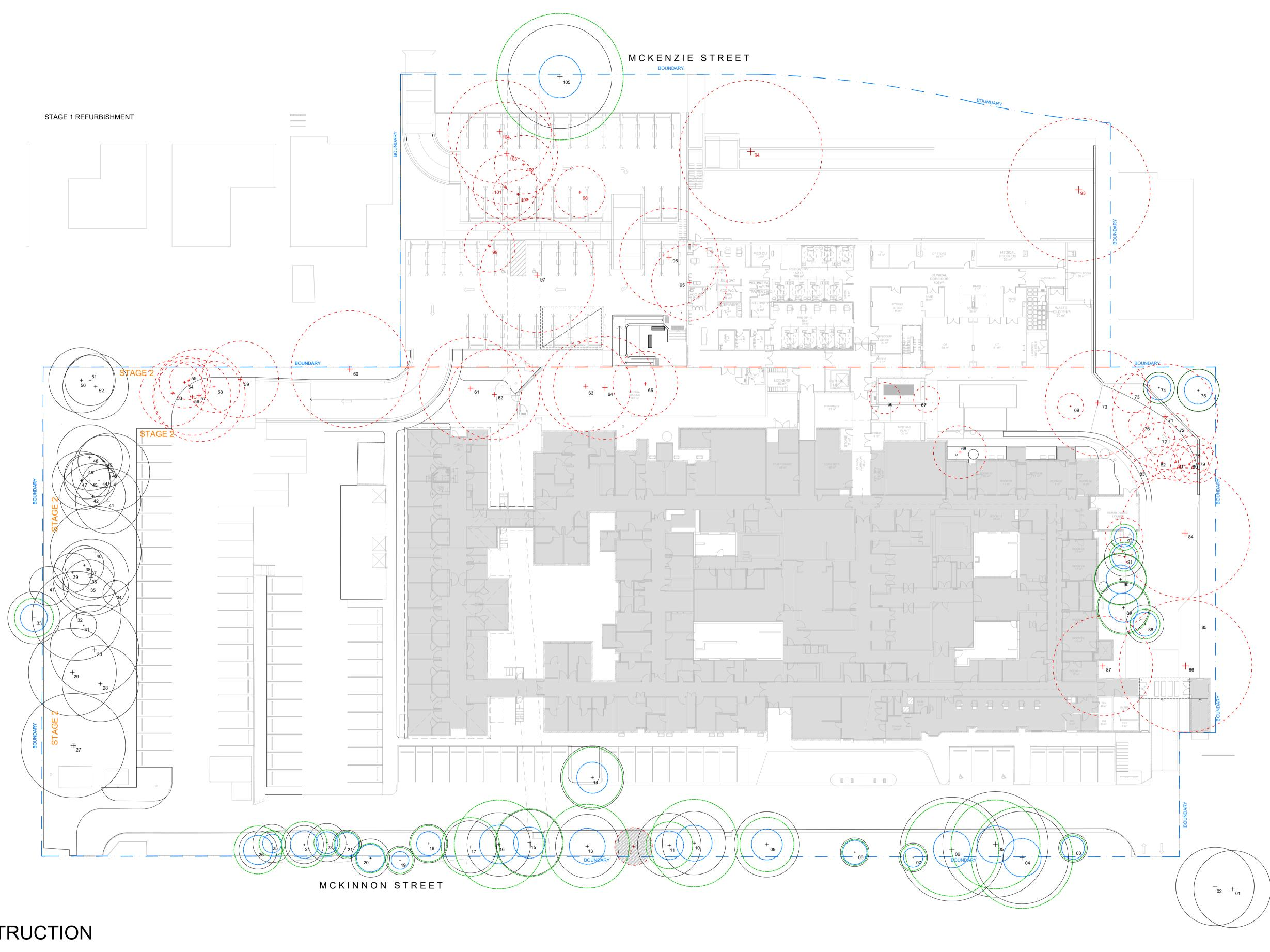
Ithcare

Nowra Private Hospital Masterplan Weeroona PI, Nowra NSW 2541

Drawing Name

Coversheet

DEVELOPMENT APPLICATION

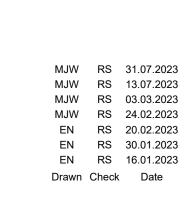


NOT FOR CONSTRUCTION

© 2023 Site Image (NSW) Pty Ltd ABN 44 801 262 380 as agent for Site Image NSW Partnership. All rights reserved. This drawing is copyright and shall not be reproduced or copied in any form or by any means (graphic, electronic or mechanical including photocopy) without the written permission of Site Image (NSW) Pty Ltd Any license, expressed or implied, to use this document for any purpose what so ever is restricted to the terms of the written agreement between Site Image (NSW) Pty Ltd and the instructing

The contractor shall check and verify all work on site (including work by others) before commencing the landscape installation. Any discrepancies are to be reported to the Project Manager or Landscape Architect prior to commencing work. Do not scale this drawing. Any required dimensions not

For Approval For Approval For Approval For Approval shown shall be referred to the Landscape Architect for confirmation. For Approval B Preliminary A Preliminary Issue Revision Description



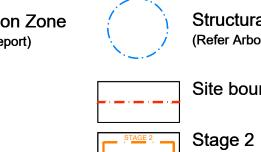


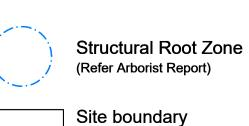
to be Removed

(Refer Arborist Report)











Key Plan



www.siteimage.com.au

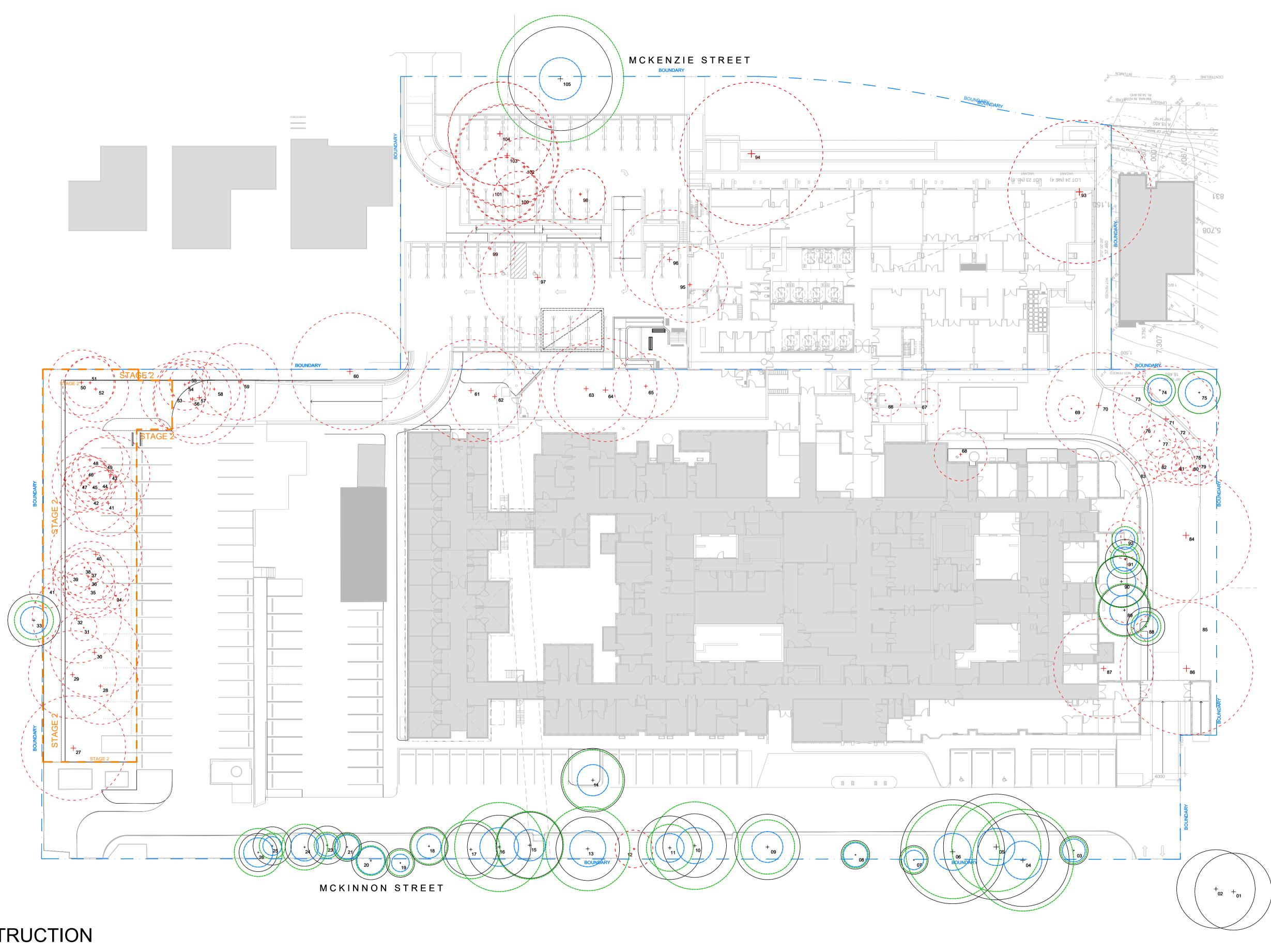
SITE IMAGE Client Nowra Private Hospital Ramsay Healthcare

> Nowra Private Hospital Masterplan Weeroona PI, Nowra NSW 2541

Stage 1- Tree management Plan

DEVELOPMENT APPLICATION

Scale 1:300 @ A1 0 1 Job Number Drawing Number SS22-5026 001 G



NOT FOR CONSTRUCTION

© 2023 Site Image (NSW) Pty Ltd ABN 44 801 262 380 as agent for Site Image NSW Partnership. All rights reserved. This drawing is copyright and shall not be reproduced or copied in any form or by any means (graphic, electronic or mechanical including photocopy) without the written permission of Site Image (NSW) Pty Ltd Any license, expressed or implied, to use this document for any purpose what so ever is restricted to the terms of the written agreement between Site Image (NSW) Pty Ltd and the instructing

The contractor shall check and verify all work on site (including work by others) before commencing the landscape installation. Any discrepancies are to be reported to the Project Manager or Landscape Architect prior to commencing work. Do not scale this drawing. Any required dimensions not

For Approval For Approval For Approval For Approval shown shall be referred to the Landscape Architect for confirmation. For Approval B Preliminary A Preliminary Issue Revision Description



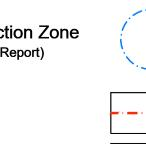


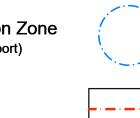


to be Removed

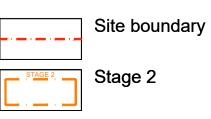
(Refer Arborist Report)

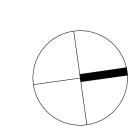






Key Plan Structural Root Zone (Refer Arborist Report)







Tel: (61 2) 8332 5600

Fax: (61 2) 9698 2877

www.siteimage.com.au

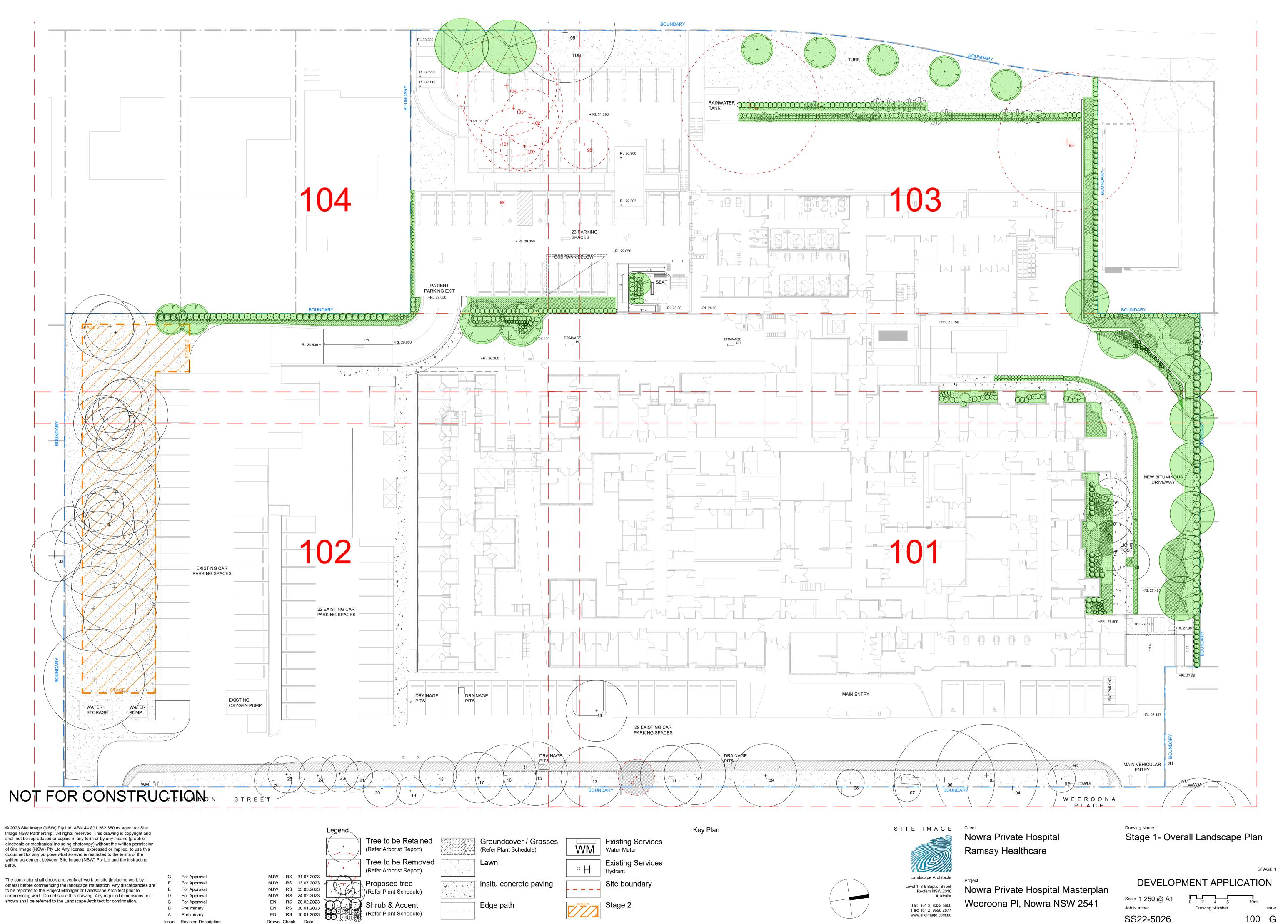
Nowra Private Hospital Ramsay Healthcare

> Nowra Private Hospital Masterplan Weeroona PI, Nowra NSW 2541

Stage 2 - Tree management Plan

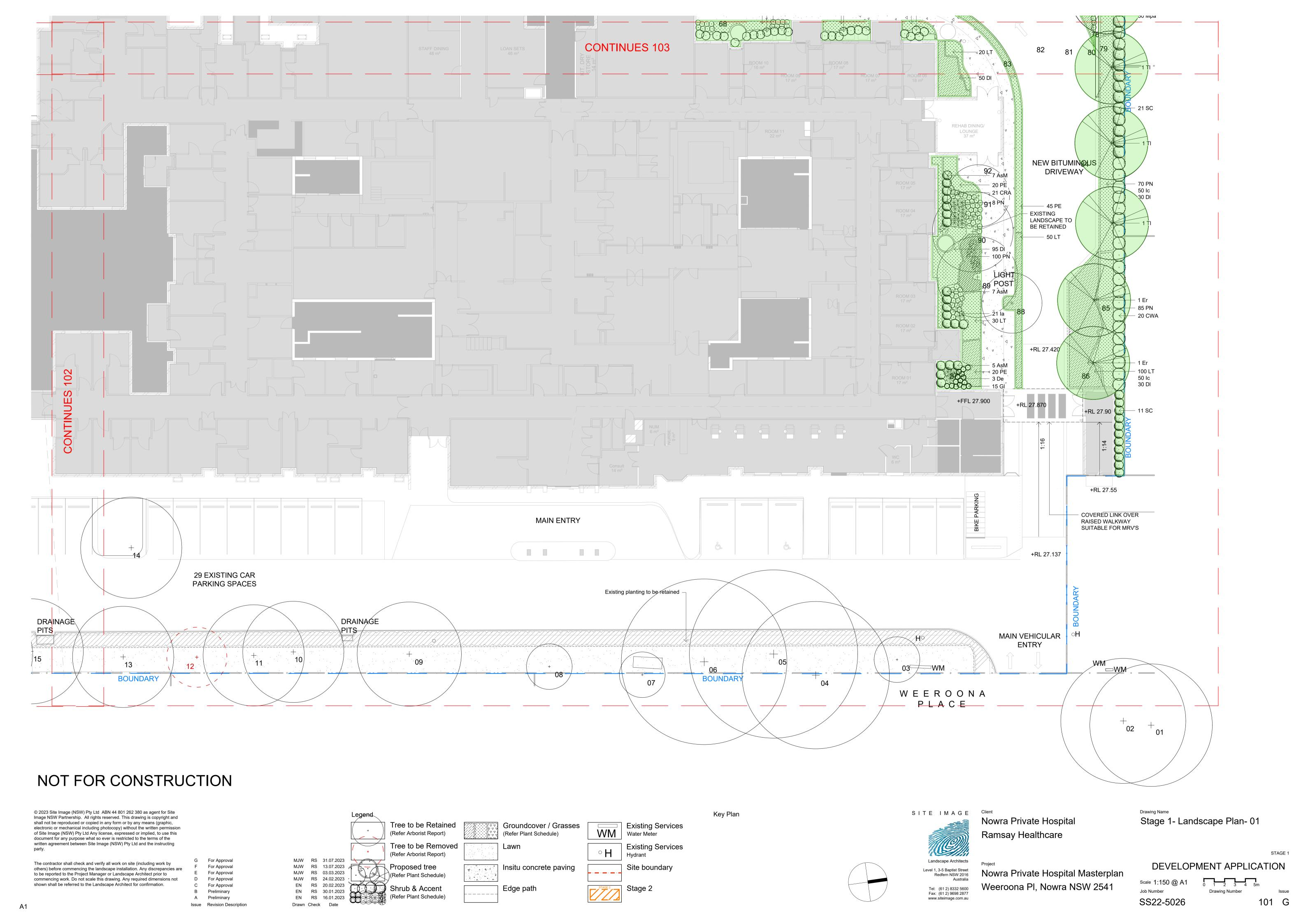
DEVELOPMENT APPLICATION

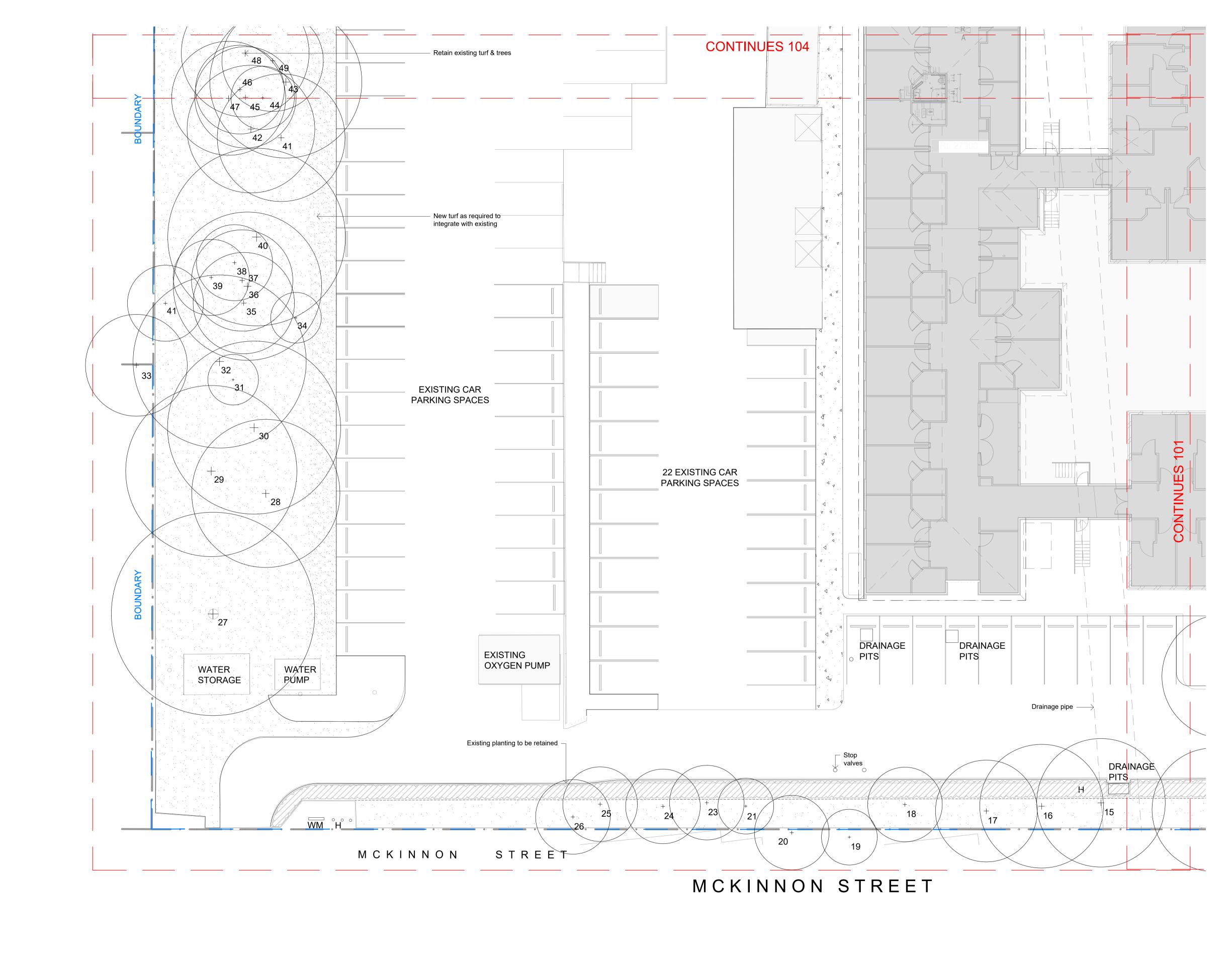
Scale 1:300 @ A1 0 1 Job Number Drawing Number SS22-5026 002 G



Drawn Check Date

Issue Revision Description





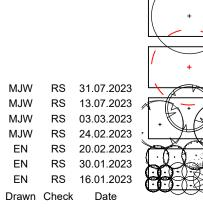
NOT FOR CONSTRUCTION

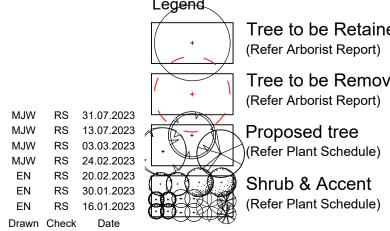
© 2023 Site Image (NSW) Pty Ltd ABN 44 801 262 380 as agent for Site Image NSW Partnership. All rights reserved. This drawing is copyright and shall not be reproduced or copied in any form or by any means (graphic, electronic or mechanical including photocopy) without the written permission of Site Image (NSW) Pty Ltd Any license, expressed or implied, to use this document for any purpose what so ever is restricted to the terms of the written agreement between Site Image (NSW) Pty Ltd and the instructing

The contractor shall check and verify all work on site (including work by others) before commencing the landscape installation. Any discrepancies are to be reported to the Project Manager or Landscape Architect prior to commencing work. Do not scale this drawing. Any required dimensions not

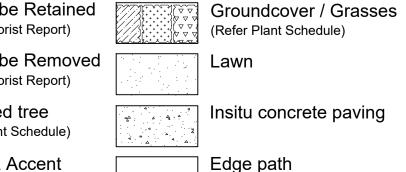
shown shall be referred to the Landscape Architect for confirmation.

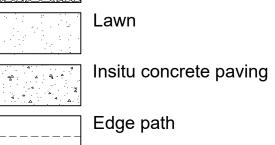
For Approval For Approval For Approval For Approval For Approval B Preliminary A Preliminary Issue Revision Description




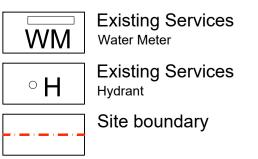


Tree to be Retained (Refer Arborist Report) Tree to be Removed (Refer Arborist Report)

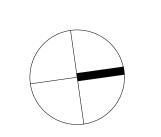








Key Plan



SITE IMAGE Client Landscape Architects Level 1, 3-5 Baptist Street Redfern NSW 2016

Tel: (61 2) 8332 5600

Fax: (61 2) 9698 2877

www.siteimage.com.au

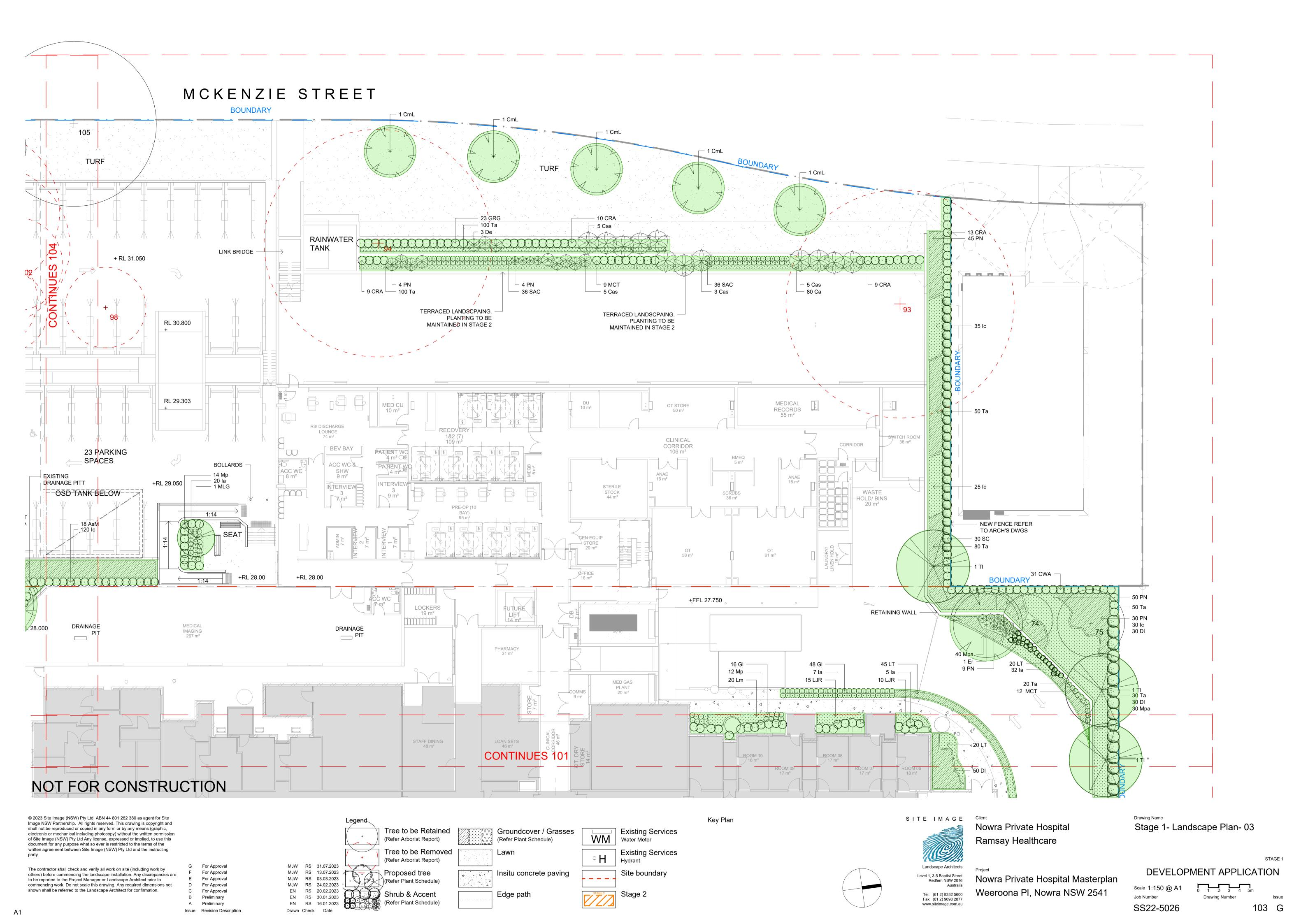
Nowra Private Hospital Ramsay Healthcare

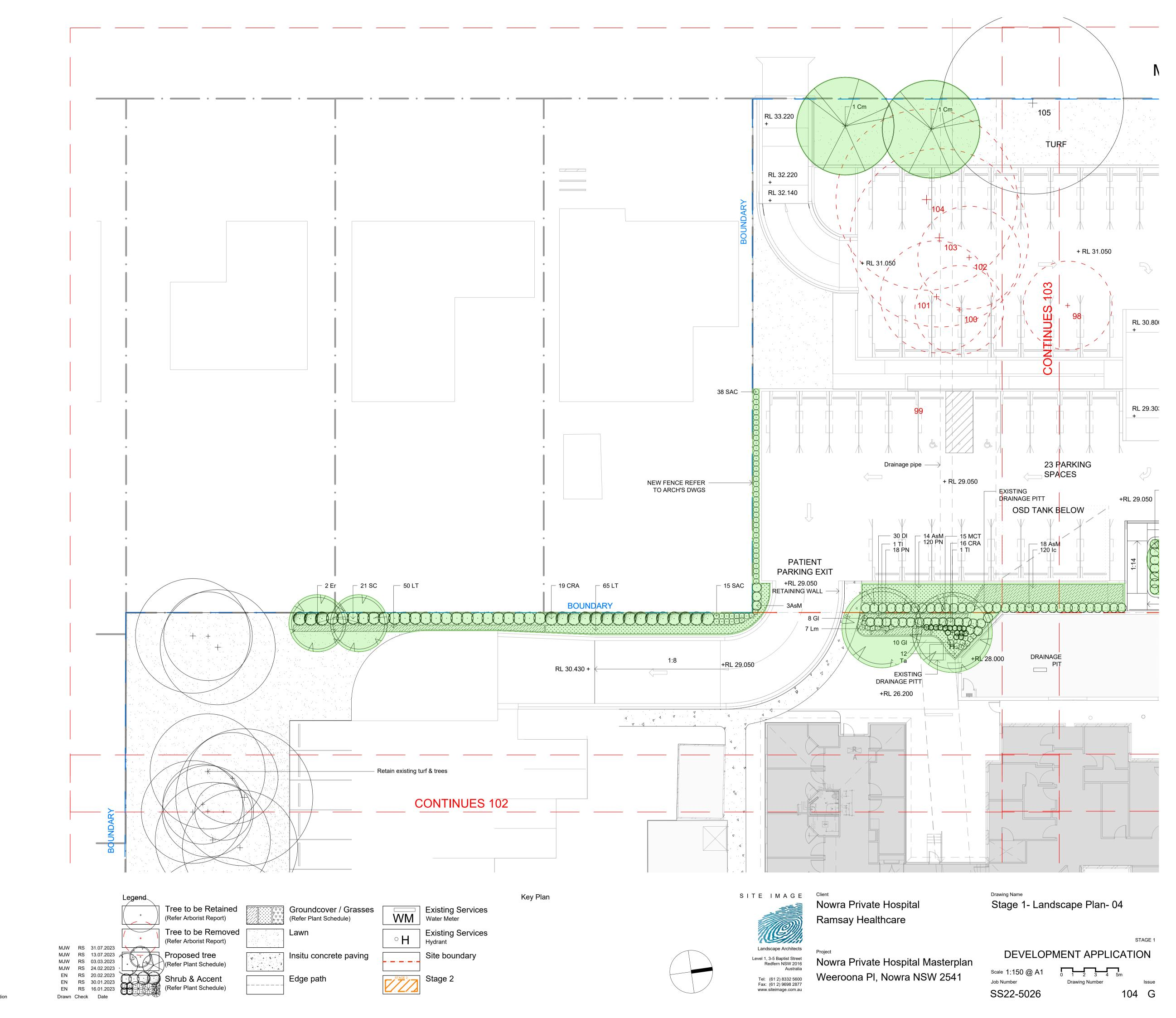
Nowra Private Hospital Masterplan Weeroona PI, Nowra NSW 2541

Stage 1- Landscape Plan- 02

DEVELOPMENT APPLICATION Scale 1:150 @ A1

102 G SS22-5026





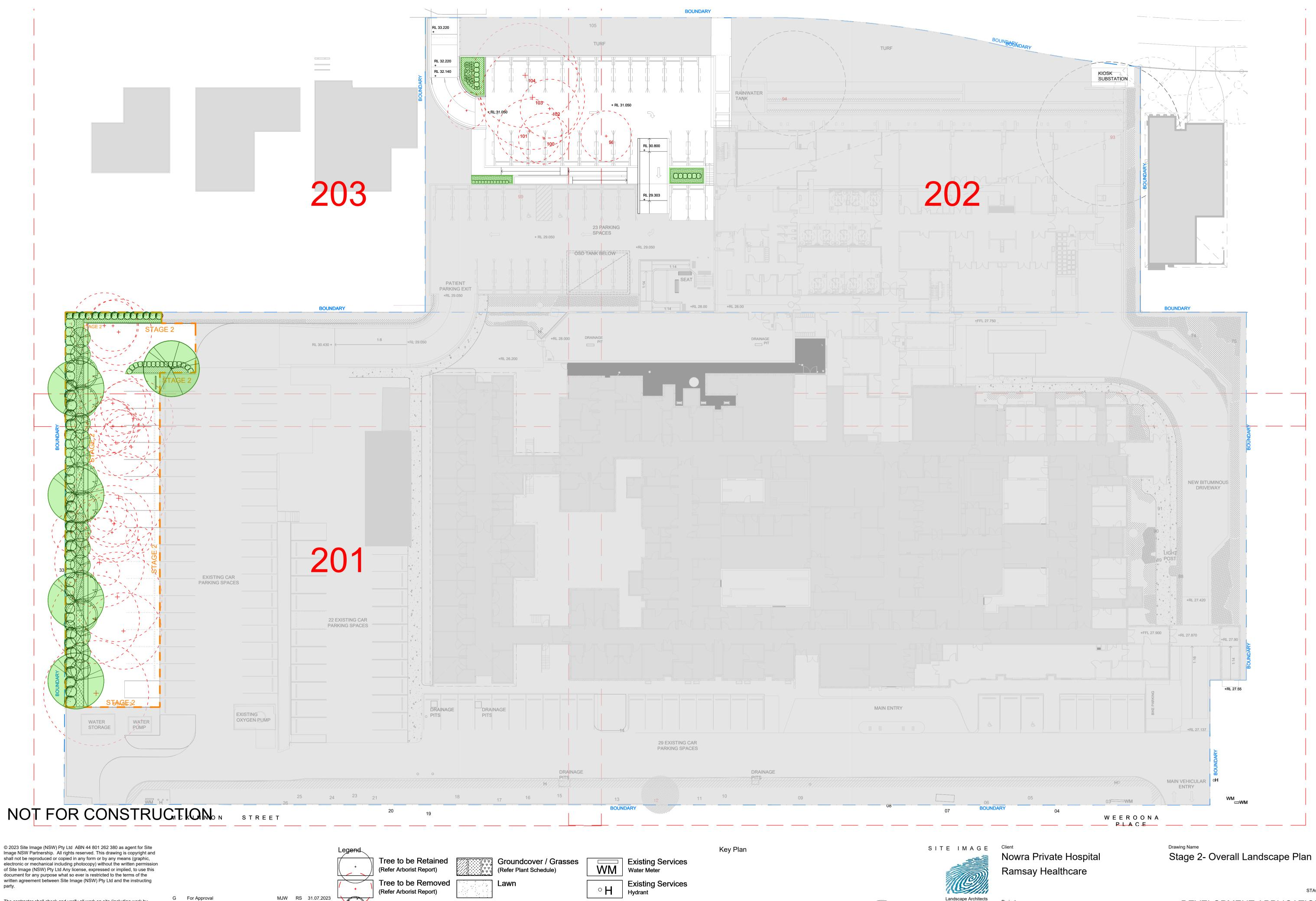
NOT FOR CONSTRUCTION

© 2023 Site Image (NSW) Pty Ltd ABN 44 801 262 380 as agent for Site Image NSW Partnership. All rights reserved. This drawing is copyright and shall not be reproduced or copied in any form or by any means (graphic, electronic or mechanical including photocopy) without the written permission of Site Image (NSW) Pty Ltd Any license, expressed or implied, to use this document for any purpose what so ever is restricted to the terms of the written agreement between Site Image (NSW) Pty Ltd and the instructing

The contractor shall check and verify all work on site (including work by others) before commencing the landscape installation. Any discrepancies are to be reported to the Project Manager or Landscape Architect prior to commencing work. Do not scale this drawing. Any required dimensions not shown shall be referred to the Landscape Architect for confirmation.

For Approval For Approval

For Approval For Approval For Approval B Preliminary A Preliminary Issue Revision Description



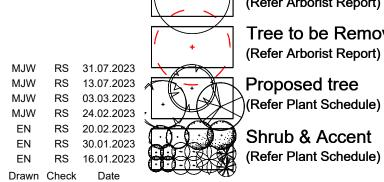
© 2023 Site Image (NSW) Pty Ltd ABN 44 801 262 380 as agent for Site Image NSW Partnership. All rights reserved. This drawing is copyright and shall not be reproduced or copied in any form or by any means (graphic, electronic or mechanical including photocopy) without the written permission of Site Image (NSW) Pty Ltd Any license, expressed or implied, to use this document for any purpose what so ever is restricted to the terms of the written agreement between Site Image (NSW) Pty Ltd and the instructing

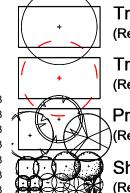
The contractor shall check and verify all work on site (including work by others) before commencing the landscape installation. Any discrepancies are to be reported to the Project Manager or Landscape Architect prior to commencing work. Do not scale this drawing. Any required dimensions not

For Approval For Approval For Approval shown shall be referred to the Landscape Architect for confirmation. For Approval B Preliminary A Preliminary









MJW RS 13.07.2023 Proposed tree (Refer Plant Schedule) Insitu concrete paving Edge path

Stage 2

Bitenbobanydary





Landscape Architects Level 1, 3-5 Baptist Street Redfern NSW 2016 Australia

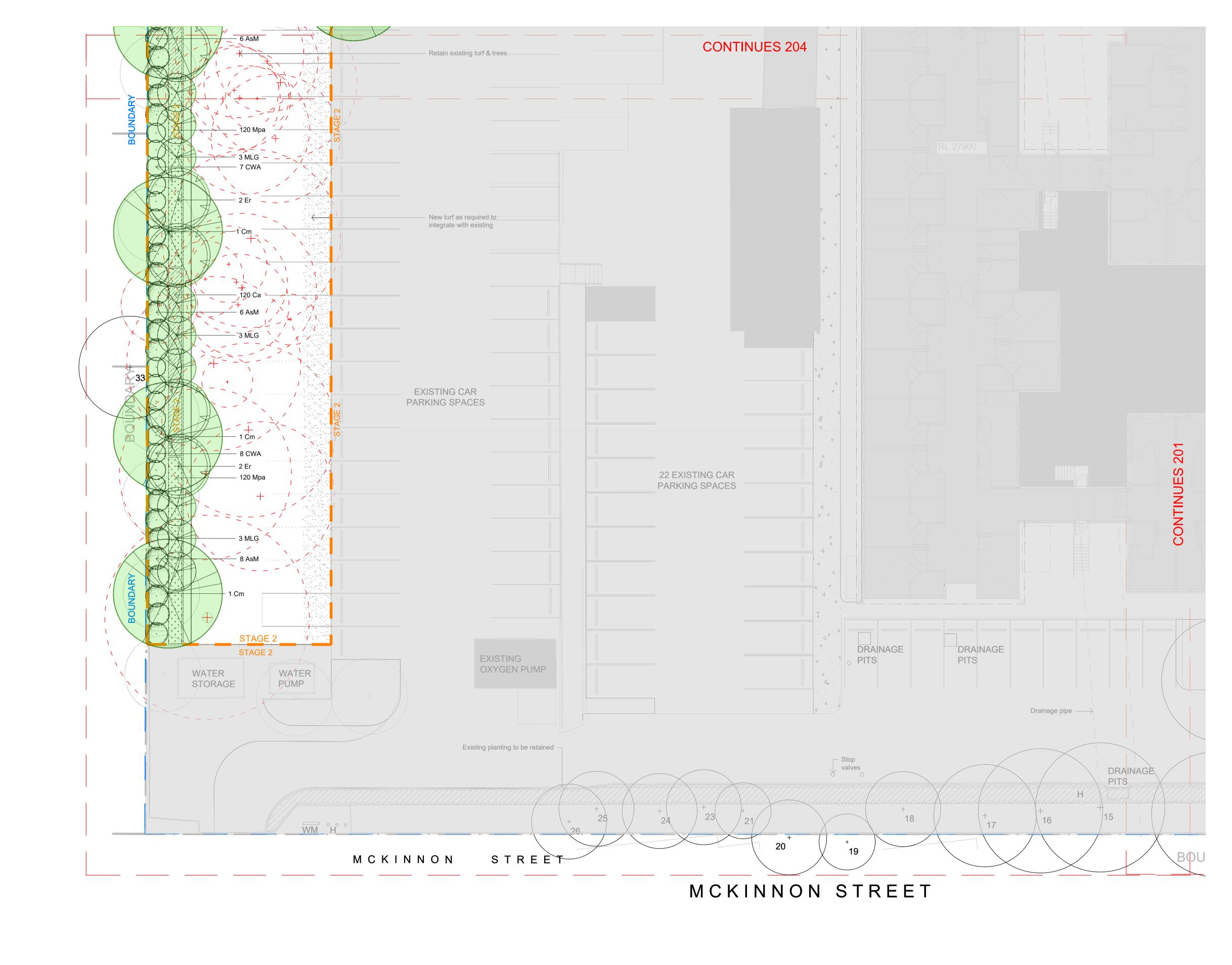
Tel: (61 2) 8332 5600

Fax: (61 2) 9698 2877

Nowra Private Hospital Masterplan Weeroona PI, Nowra NSW 2541

STAGE 2 DEVELOPMENT APPLICATION Scale 1:250 @ A1 Job Number Drawing Number

www.siteimage.com.au SS22-5026 200 G Drawn Check Date Issue Revision Description



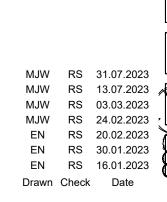
NOT FOR CONSTRUCTION

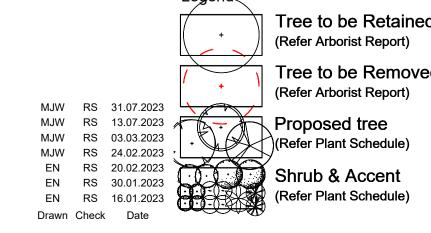
© 2023 Site Image (NSW) Pty Ltd ABN 44 801 262 380 as agent for Site Image NSW Partnership. All rights reserved. This drawing is copyright and shall not be reproduced or copied in any form or by any means (graphic, electronic or mechanical including photocopy) without the written permission of Site Image (NSW) Pty Ltd Any license, expressed or implied, to use this document for any purpose what so ever is restricted to the terms of the written agreement between Site Image (NSW) Pty Ltd and the instructing

The contractor shall check and verify all work on site (including work by others) before commencing the landscape installation. Any discrepancies are to be reported to the Project Manager or Landscape Architect prior to commencing work. Do not scale this drawing. Any required dimensions not

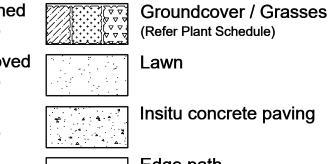
shown shall be referred to the Landscape Architect for confirmation.

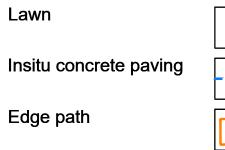
For Approval For Approval For Approval For Approval For Approval B Preliminary A Preliminary Issue Revision Description

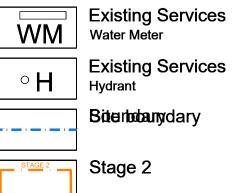




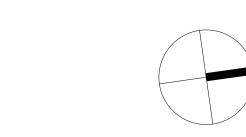








Key Plan





Tel: (61 2) 8332 5600

Fax: (61 2) 9698 2877

www.siteimage.com.au

Nowra Private Hospital Ramsay Healthcare

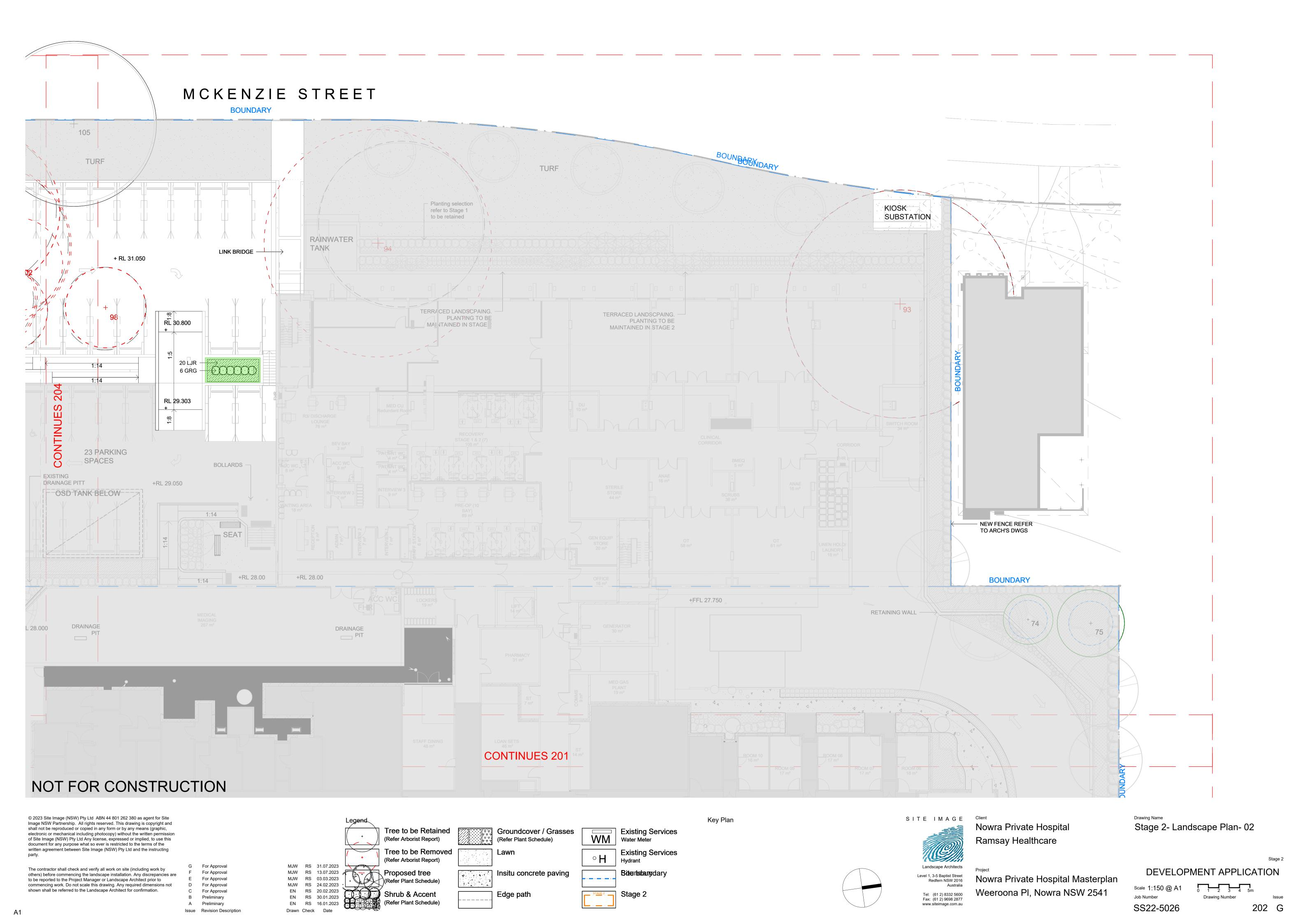
Nowra Private Hospital Masterplan Weeroona PI, Nowra NSW 2541

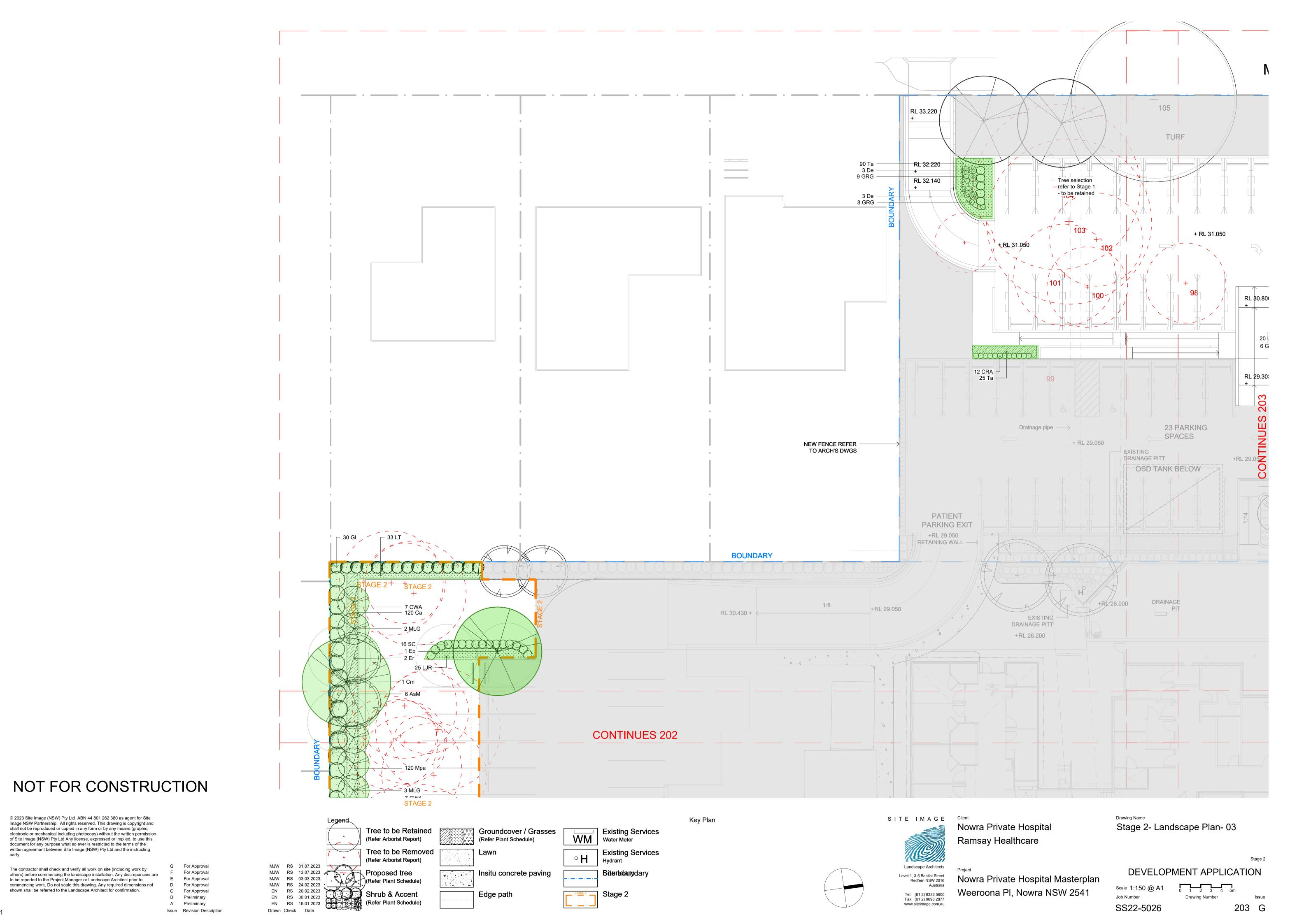
Stage 2- Landscape Plan- 01

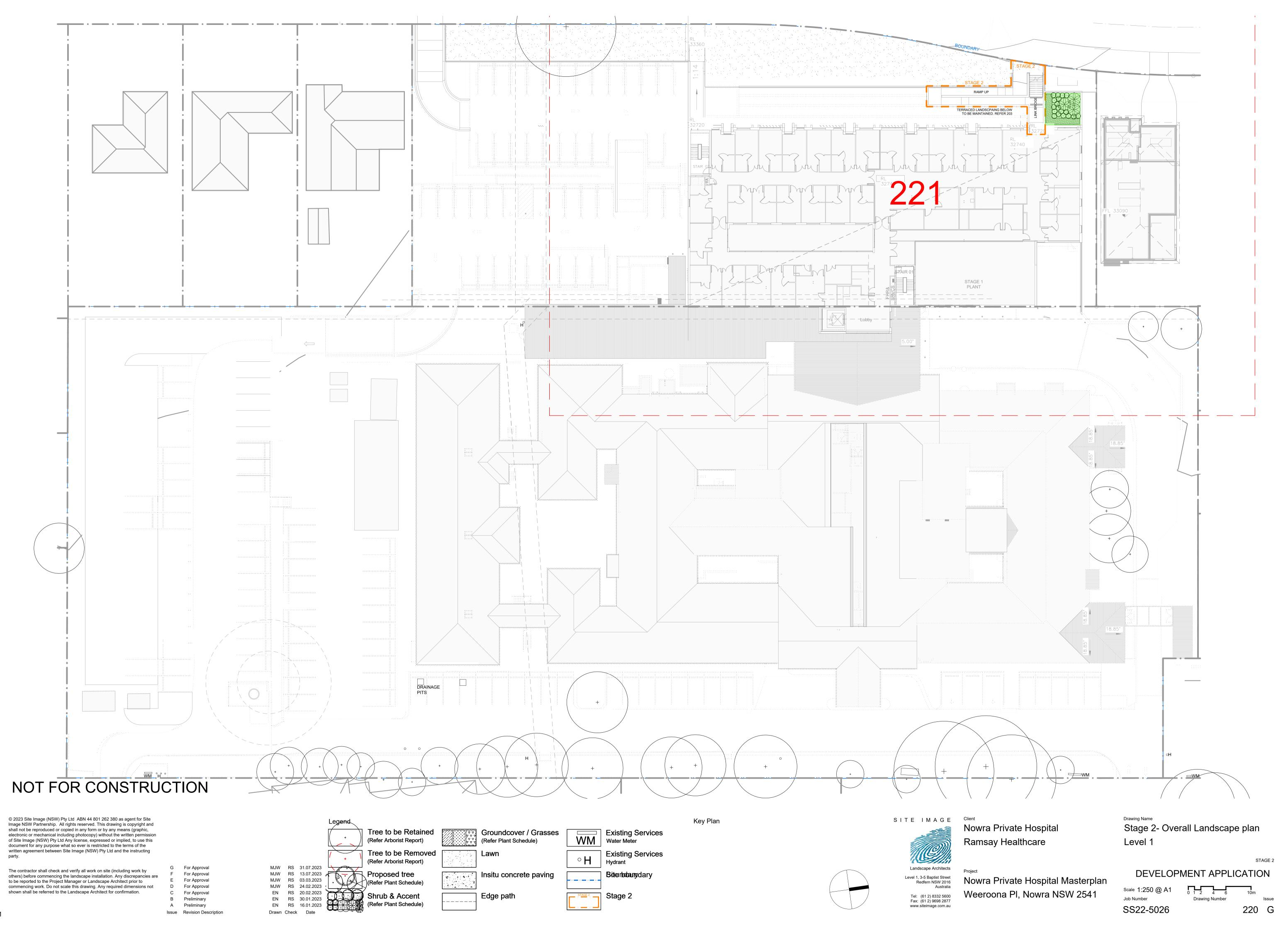
SS22-5026

DEVELOPMENT APPLICATION Scale 1:150 @ A1

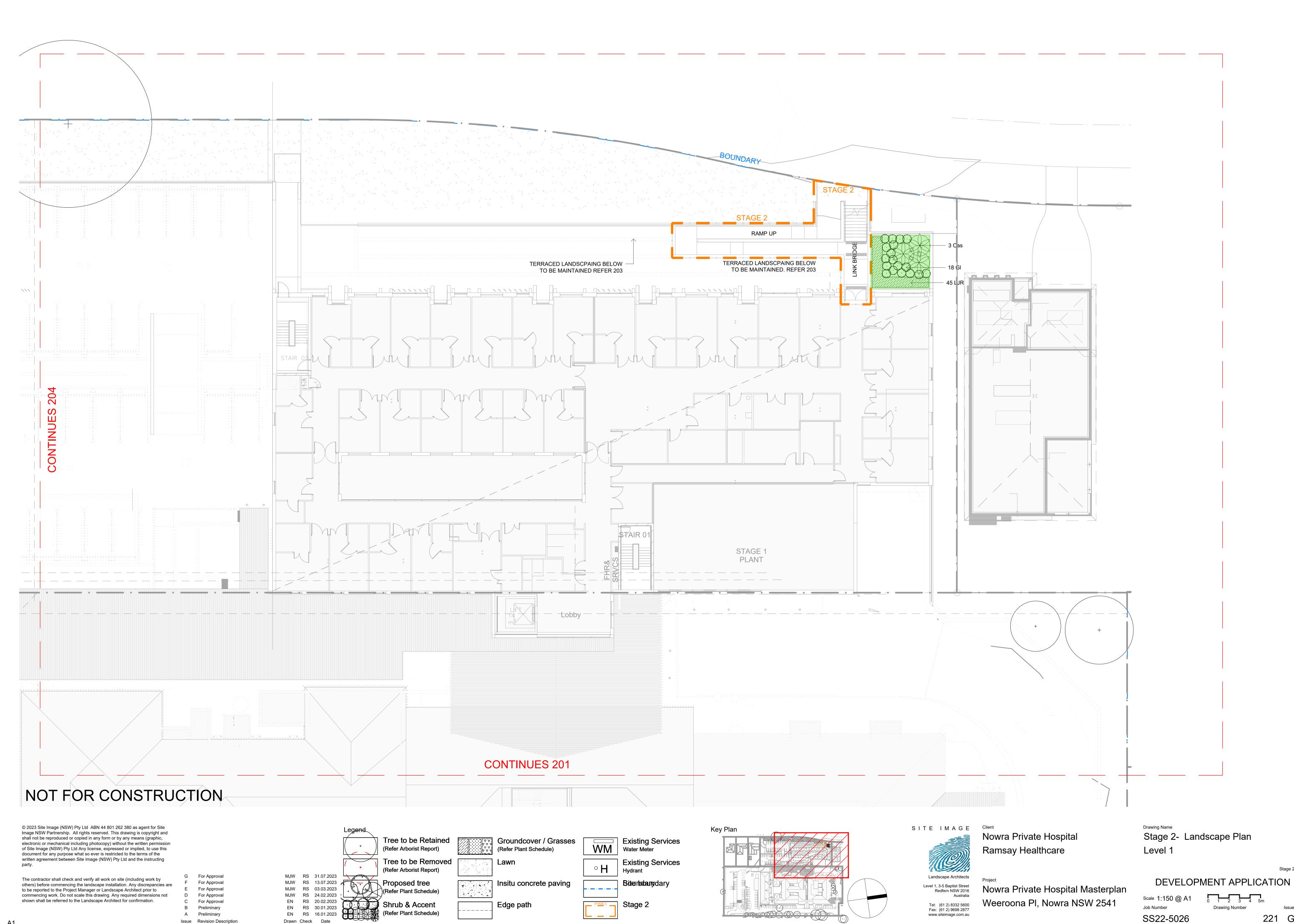
201 G







A²



Issue Revision Description

221 G

References

All plans and details included in the project documents shall be read in conjunction with this specification. All structural and civil works components of the landscape design shall be referenced to engineers' details and specifications. Read this specification in conjunction with the plant and materials schedules on the drawings. If in doubt about any detail or if conflicts are found in the documents, seek advice.

Workmanship and Materials

The whole of the landscape works shall be carried out by a competent, trained and qualified landscape contractor who is experienced in horticultural practices, landscape construction and planting techniques. The landscape contractor shall hold a current Building Contractors License and/or be a financial member of LNA Landscape Association NSW & ACT or equivalent organisations in other states.

EXISTING TREES AND SHRUBS

Trees and Shrubs to be Retained and Protected

Identify and mark trees and shrubs to be retained using a suitable non-injurious, easily visible and removable means of identification. Protect from damage the trees and shrubs to be retained, including those beyond the site area, both above and below the ground. If a tree becomes damaged during the works or it is proposed to perform work on a tree, give written notice immediately and obtain instructions.

Work near Trees and Shrubs

Keep the area of the drip-line free from construction material and debris. Do not place bulk materials and harmful materials under foliage canopies or near trees. Do not place spoil from excavations against tree trunks. Prevent wind-blown building materials, such as cement, from covering trees and other plants. Do not remove topsoil from, or add topsoil to, the area within the drip-line of trees.

EARTHWORKS

Excavation, Trimming and Filling

Except as otherwise noted in the contract, bulk excavation is excluded from the landscape works. After the completion of bulk excavation by others, trim and fill the excavated ground surfaces to achieve design levels to accommodate finish materials as detailed. Prepare the sub-grade surface as required for the various finished ground treatments.

Sub-soil Drainage

Keep the excavated works drained and free of standing water. Allow to supply and install sub-soil drainage pipes as required for the new works to ensure that all gardens are well drained. Connect the sub-soil drainage pipes to the nearest downstream stormwater pits. Include pipe filter socks and course sharp aggregate backfilling of trenches.

HARDWORKS

Balustrades

Supply and install the scheduled items in accordance with the manufacturer's recommendations, as detailed and in the locations shown on plan. Provide all footings and fixings required for the items to be stable and in accordance with applicable codes and standards.

Fences and Edging

Construct fences and edging as shown on plan, as detailed and of the material scheduled. Refer to engineer's details for structural retaining walls, heavy duty slabs, concrete stairs, concrete strength, reinforcing and joint placement.

Continuous, Unit and Loose Pavement

Install the scheduled material pavement to the locations shown on plan. Ensure that all subgrade/subsurface works are complete prior to commencing paving. Confer with the engineer to ensure the structural integrity of the subgrade. Ensure that the base course under paved surfaces is a continuous plane offering a constant depth of bedding material not exceeding 50mm.

SOFTWORKS

Soil Testing

Where site soil is to be retrieved from and stored for reuse on site, undertake at least two (2) soil tests, in locations as advised by the Project Manager. Provide results and recommendations regarding soil additives for the benefit of healthy plant growth and to adjust the soil components to achieve an appropriate planting medium for successful plant development.

Subsoil

Excavate and/or fill all garden beds to bring the top of subsoil to at least 300mm below finished design soil levels. Excavate all turf areas to bring the subsoil to at least 100mm below finished design levels. In all areas shape the subsoil to fall to subsoil drains where applicable. Do not excavate within the drip line of trees and shrubs to be retained. Cultivate or rip the subsoil to a further depth of 100mm before placing top soil. Remove stones of size exceeding 25mm, clods of earth exceeding 50mm, and weeds, rubbish or other deleterious material brought to the surface during cultivation. Do not disturb services or existing tree roots. If necessary cultivate these areas by hand. During cultivation, thoroughly mix in materials required to be incorporated into the subsoil, as recommended in the soil testing results and to manufacturer's recommendations. Trim the surface to design levels again after cultivation.

Topsoil

Import topsoil for the garden and turf areas, unless the topsoil can be provided from material recovered from the site, as recommended in the soil testing results. Spread the topsoil on the prepared subsoil and grade evenly, compact lightly and uniformly in 150mm layers. Avoid differential subsidence and excess compaction and produce a finished topsoil surface which has the following characteristics:

- Finished to design levels, allowing for mulch or turf, which is to finish flush with adjoining hard surfaces such as paths and edges;
- Smooth and free from inorganic matter, stones or clods of soil;
- Graded to drain freely, without ponding, to catchment and/or sub-soil drains;
- Graded evenly to adjoining surfaces; and Ready for planting.

Provide, in accordance with AS 4454, well rotted vegetative material or animal manure, free from harmful chemicals, inorganic matter, grass, weeds and the reproductive parts of unwanted plants.

NOT FOR CONSTRUCTION

© 2023 Site Image (NSW) Pty Ltd ABN 44 801 262 380 as agent for Site Image NSW Partnership. All rights reserved. This drawing is copyright and shall not be reproduced or copied in any form or by any means (graphic, electronic or mechanical including photocopy) without the written permission of Site Image (NSW) Ptv Ltd Any license, expressed or implied, to use this document for any purpose what so ever is restricted to the terms of the written agreement between Site Image (NSW) Pty Ltd and the instructing

The contractor shall check and verify all work on site (including work by others) before commencing the landscape installation. Any discrepancies are to be reported to the Project Manager or Landscape Architect prior to commencing work. Do not scale this drawing. Any required dimensions not shown shall be referred to the Landscape Architect for confirmation.

For Approval MJW RS 13.07.2023 For Approval MJW RS 03.03.2023 For Approval MJW RS 24.02.2023 For Approval For Approval EN RS 20.02.2023 EN RS 30.01.2023 Preliminary A Preliminary EN RS 16.01.2023 Issue Revision Description Drawn Check Date

MJW RS 31.07.2023

Provide proprietary fertilisers, delivered to the site in sealed containers marked to show manufacturer or vendor, weight, fertiliser type, N:P:K ratio, recommended uses, application rates and safety procedures. Apply appropriate fertiliser suited to the provenance of plants (indigenous or exotic) included in the design.

Supply plants in accordance with the landscape design drawings and schedules, which have the following characteristics:

- Large healthy root systems, with no evidence of root curl, restriction or damage;
- Vigorous, well established, free from disease and pests, of good form consistent with the species/variety;
- Hardened off, not soft or forced, and suitable for planting in the natural climatic conditions prevailing at the site in full sun, partial shade or full shade conditions;
- Grown in final containers for not less than twelve weeks;
- Trees, unless required to be multi-stemmed, shall have a single leading shoot; and Containers shall be free from weeds and of appropriate size in relation to the specified plant

Plant Installation

Following excavation of the planting hole, place and spread 15gms of wetting agent pre-mixed with one (1) litre of water. Place the plant correctly orientated to north or for best presentation. Backfill the planting holes with specified topsoil mixture. Lightly tamp and water to eliminate air pockets. Ensure that the backfill soil is not placed over the top of the root ball and that the root ball is not higher than the soil in which it is planted. Apply fertiliser, as specified around the plants in the soil at the time of planting.

Embankment Stabilisation

Where necessary and shown on the drawings prevent soil erosion or soil movement by stabilising embankments as follows. As a minimum this should be on slopes steeper than or equal to 1:3 gradient. Stabilise embankments using biodegradable fibre reinforced heavy weight jute fabric. Lay fabric from top to bottom of slope. Install in accordance with manufacturer's specification, including 300 x 300mm anchor trench at top and bottom of slope, backfilled with soil over the fabric and compacted into the trenches. Using U-shaped galvanised steel pegs at 1000 mm centres generally and 250mm centres at edge overlaps, secure the fabric to the prepared soil surface. Plant through the fabric after it is installed.

Root Barrier

Supply and install root control barriers to all new tree plantings adjacent to walls, paths, kerbs and all service trenches, where their proximity poses a threat to the stability of the built infrastructure. Install in accordance with manufacturer's recommendations.

Mulch

Unless noted otherwise, mulch shall be approved proprietary recycled wood fibre or pine bark material. Place mulch in all garden beds to a depth of 75mm after all specified plants are installed. Keep mulch clear of all plant stems and rake to an even plane, flush with the surrounding surfaces evenly graded between design surface levels. Over fill to allow mulch to settle to the specified depth.

Stakes and Ties

Stakes shall be durable hardwood, straight, free of knots and twists, pointed at one end, in the following quantities and sizes for each of the various plant pot sizes:

- Plants (>25 lt): 1 off 38 x 38 x 1200mm;
- Semi-advanced plants (>75 lt): 2 off 50x50x 1800mm;
- Advanced (>100 lt): 3 off 50 x 50 x 2400mm.

Turf shall be delivered to site as 25mm minimum thick cut rolls. Obtain turf from a specialist grower of cultivated turf. Turf shall have an even thickness, free from weeds and other foreign matter. Deliver turf to the site within 24 hours of being cut and lay it within 24 hours of delivery. Prevent it form drying out between cutting and laying. Lay the turf in the following manner:

- In stretcher pattern, joints staggered and close butted;
- Parallel long sides of level areas, with contours on slopes; and
- To finish flush, after lightly tamping, with adjacent finished surfaces and design levels.

IRRIGATION

All proposed landscape areas shall be irrigated.

The irrigation system shall be an automatic permanent system, with an irrigation controller self operated via a soil moisture sensor. The system shall be calibrated to deliver the optimum rate and volume of water appropriate to the type of plants in the design. The system shall be adjustable and fully serviceable. The layout of the entire irrigation system shall focus on delivering the required amount of water to maintain healthy and vigorous growth. The irrigation system shall be such that, component theft, vandalism, over-spray and wetting of paths shall be reduced to a minimum or completely eliminated by the use of drip, pop-up sprinklers and judiciously placed fixed spray emitters. Generally do not use fine mist emitters that provide a drifting mist that may wet paths and the buildings unless specifically required by the design.

LANDSCAPE MAINTENANCE

The Landscape Contractor shall rectify defects during installation and that become apparent in the works under normal use for the duration of the contract Defects Liability Period. Unless contracted otherwise, the Landscape Contractor shall maintain the contract areas by the implementation of industry accepted horticultural practices for 52 weeks from Practical Completion of the works. The landscape maintenance works shall include, but not be limited to:

- Replacing failed plants;
- Pruning; Insect and pest control;
- Fertilising; Maintaining and removing stakes and ties;
- Maintaining mulch; Mowing and top dressing;
- Irrigation and watering;
- Erosion control; and Weeding and rubbish removal.

Legend

Maintenance Log Book

Implement and keep a maintenance log book recording when and what maintenance work has been undertaken and what materials, actions and decisions have been used, implemented and concluded to keep the landscape always looking its best. Enter data daily and review information every 2 weeks. Observe trends and develop a maintenance regime around seasonal and observed event occurrences.

Maintenance Activities

During the defects maintenance period schedule the following activities to occur on a timely

- Plant replacement Replace plants that have failed to mature, die or are damaged. Replacement plants shall be in a similar size and quality and identical species or variety to the plant that has failed. Replacement of plants shall be at the cost of the landscape contractor unless advised otherwise. If the cause of the failure is due to a controllable situation then correct the situation prior to replacing plants. Observe and replace failed plants within 2 weeks of observation.
- **Pruning** Prune dead wood, broken limbs, dead or infected foliage and as needed to develop strong, healthy plants to achieve the shape and form expected of the plant type. Observe daily and prune plants on a needs basis.
- Insect, disease and pest control Avoid spraying:
- o if ever possible:
- o in wet weather or if wet weather is imminent;
- if target plants are still wet after rain; in windv weather: and
- if non-target species are too close.

Immediately report to the Project Manager any evidence of intensive weed infestation, insect attack or disease amongst plant material. Submit all proposals to apply chemicals and obtain approval before starting this work. When approved, spray with herbicide, insecticide, fungicide as appropriate in accordance with the manufacturers' recommendations. Observe daily and act as necessary to control any infestation or disease. Record in the logbook all relevant details of spraying activities including:

- Product brand / manufacturer's name,
- Chemical / product name,
- Chemical contents,
- Application quantity and rate,
- Date of application and location, Results of application, and
- Use approval authority.
- Fertilising Fertilise gardens with a proprietary slow release fertiliser applied in accordance with the manufacturer's directions and recommendations. Apply 6-12 monthly. Record in the logbook all relevant details of fertilising including:
- Product brand / manufacturer's name,
- Fertiliser / product name,
- Application quantity and rate, and
- Date of application and location.
- Stakes and ties Adjust and replace as required to ensure plants remain correctly staked. Remove those not required at the end of the planting establishment period (Defects Liability Period). Inspect and act at least every 2 weeks.
- Maintaining mulch Maintain the surface in a clean, tidy and weed free condition and reinstate the mulch as necessary to ensure correct depth as specified. Observe weekly and replenish mulch as required.
- Mowing and top dressing Mow the turf to maintain a grass height of between 30-50mm. Do not remove more than one third of the grass height at any one time. Remove grass clippings from the site after each mowing. Top dress to a maximum of 10mm to fill depressions and hollows in the surface. Mow weekly/fortnightly in warmer months. Mow monthly or as required in cooler months. Top dress at approximately 6 monthly intervals.
- Irrigation and watering Maintain the irrigation system to sure that each individual plant receives the required amount of water to maintain healthy and vigorous growth. Adjust and calibrate as required. Provide additional watering, if necessary but inspect irrigation weekly and make repairs as necessary.
- Erosion control Where necessary, maintain the erosion control fabric in a tidy and weed free condition and reinstate as necessary to ensure control measures are effective where deemed necessary. Inspect every 2 weeks and act to repair any damage as soon as possible. Weeding and rubbish removal - During the plant establishment period remove by hand, rubbish and weed growth that may occur or re-occur throughout all planted, mulched and paved areas. The contractor shall target weeds that are capable of producing a major infestation of unwanted plants by seed distribution. Whenever possible, time weed removal to precede flowering and seed set. Constant observation and removal of weeds is essential

PLANT SCHEDULE - STAGE 1

SS22-5026 Nowra Private Hospital- Stage 1 Ramsav Healthcare

	PLANT SCHEDULE					
	Botanic Name	Common Name	Mature Size	Pot Size	Density	Quantity
			(h x w) (m)			
REES	Ovether evetualis	Tree France	40 0	200	A - Ol	40
Cas	Cyathea australis	Tree Fern	10 x 3	300mm	As Shown	18
Cm	Corymbia maculata	Spotted Gum	40 x 10	100L	As Shown	2
CmL	Corymbia maculata 'Lowanna'	Dwarf Spotted Gum	8 x 6	100L	As Shown	5
<u>Er</u>	Elaeocarpus reticulatus	Blueberry Ash	12 x 5	100L	As Shown	5
ИLG	Magnolia 'Little Gem'	Dwarf Magnolia	5 x 2.5	100L	As Shown	1
Π	Tristaniopsis laurina	Water Gum	13 x 6	100L	As Shown	7
HRUB	S AND ACCENTS					
\sM	Acmena smithii 'Minor'	Dwarf Lilly Pilly	3.0 x 1.0	300mm	As Shown	54
CRA	Callistemon viminalis 'Red Alert'	Red Alert Callistemon	2.4 x 2	300mm	As Shown	97
CWA	Callistemon citrinus 'White Anzac'	Bottlebrush	3 x 2	300mm	As Shown	51
De	Doryanthes excelsa	Gymea Lily	3 x 2	300mm	As Shown	6
31	Grevillea lanigera	Woolly Grevillea	0.4 x 1.0	300mm	As Shown	97
GRG	Grevillea 'Robyn Gordon'	Grevillea	1.2 x 1.2	300mm	As Shown	23
a	Indigofera australis	Australian Indigo	1 x 1	300mm	As Shown	85
ист	Melaleuca 'Claret Tops'	Dwarf linariifolia	1.2 x 1.2	300mm	As Shown	36
Μр	Murraya paniculata	Orange Jessamine	3 x 2	300mm	As Shown	26
SAC	Syzygium 'Aussie Compact'	Lilly Pilly	0.8 x 0.5	300mm	As Shown	125
SC .	Syzygium 'Cascade'	Lilly Pilly	3 x 2	300mm	As Shown	83
3POLIN	 DCOVERS AND GRASSES					
Ca	Cissus antarctica	Kangaroo Vine	0.3 x 2	150mm	5/m²	80
DI	Dianella longifolia	Blueberry Lily	0.8 x .5	150mm	5/m²	295
C	Imperata cylindrica	Cogon grass	1.0 x 1.0	150mm	5/m²	310
_m	Liriope mascari	Lily turf	0.6 x 0.5	150mm	5/m²	27
JR	Liriope muscari 'Just Right'	Just Right Lily Turf	0.5 x 0.5	150mm	5/m²	70
.T	Lomandra 'Tanika'	Fine Leaf Dwarf Lomandra	0.5 x 0.65	150mm	5/m²	380
 Ира	Myoporum parvifolium	Creeping Boobialla	0.5 x 0.05	150mm	5/m²	70
PE	Poa 'Eskdale'	Poa	0.6 x 0.6	150mm	5/m²	85
N _	Pennisetum alopercuroides 'Nafray'	Nafray Pennisetum	0.6 x 0.6	150mm	5/m²	543
Га	Themeda australis	Kangaroo Grass	1.2 x 0.5	150mm	5/m²	442

PLANT SCHEDULE - STAGE 2- GROUND FLOOR

	Botanic Name	Common Name	Mature Size	Pot Size	De nsity	Quantity
			(h x w) (m)			
TREES						
Cm	Corymbia maculata	Spotted Gum	40 x 10	100L	As Shown	4
Ер	Eucalyptus paniculata	Grey Ironbark	30 x 10	100L	As Shown	1
Er	Elaeocarpus reticulatus	Blueberry Ash	12 x 5	100L	As Shown	6
MLG	Magnolia 'Little Gem'	Dwarf Magnolia	5 x 2.5	100L	As Shown	11
SHRUB	S AND ACCENTS					
AsM	Acmena smithii 'Minor'	Dwarf Lilly Pilly	3.0 x 1.0	300mm	As Shown	20
CRA	Callistemon viminalis 'Red Alert'	Red Alert Callistemon	2.4 x 2	300mm	As Shown	12
CWA	Callistemon citrinus 'White Anzac'	Bottlebrush	3 x 2	300mm	As Shown	15
De	Doryanthes excelsa	Gymea Lily	3 x 2	300mm	As Shown	6
GI	Grevillea lanigera	Woolly Grevillea	0.4 x 1.0	300mm	As Shown	30
GRG	Grevillea 'Robyn Gordon'	Grevillea	1.2 x 1.2	300mm	As Shown	23
sc	Syzygium 'Cascade'	Lilly Pilly	3 x 2	300mm	As Shown	16
GROUN	DCOVERS AND GRASSES					
Ca	Cissus antarctica	Kangaroo Vine	0.3 x 2	150mm	5/m²	240
LJR	Liriope muscari 'Just Right'	Just Right Lily Turf	0.5 x 0.5	150mm	5/m²	45
LT	Lomandra 'Tanika'	Fine Leaf Dwarf Lomandra	0.5 x 0.65	150mm	5/m²	33
Мра	Myoporum parvifolium	Creeping Boobialla	0.1 x 1.0	150mm	5/m²	240
Та	Themeda australis	Kangaroo Grass	1.2 x 0.5	150mm	5/m²	115

PLANT SCHEDULE - STAGE 2 - LEVEL 1

SS22-5026 Nowra Private Hospital- Stage 2 Level 1

Ramsay	Healthcare			
	PLANT SCHEDULE			
	Botanic Name	Common Name	Mature Size	Pot Size
			(h x w) (m)	
TREES				
Cas	Cyathea australis	Tree Fern	10 x 3	300mm
SHRUBS	AND ACCENTS			
GI	Grevillea lanigera	Woolly Grevillea	0.4 x 1.0	300mm

Just Right Lily Turf

Key Plan

SITE IMAGE

GROUNDCOVERS AND GRASSES

Liriope muscari 'Just Right

Landscape Architects Level 1, 3-5 Baptist Street Redfern NSW 2016

Nowra Private Hospital Ramsay Healthcare

Nowra Private Hospital Masterplan

Landscape specification notes and Plant schedule

Density

As Shown

As Shown

5/m²

Quantity

45

Scale 1:150 @ A1 Job Number

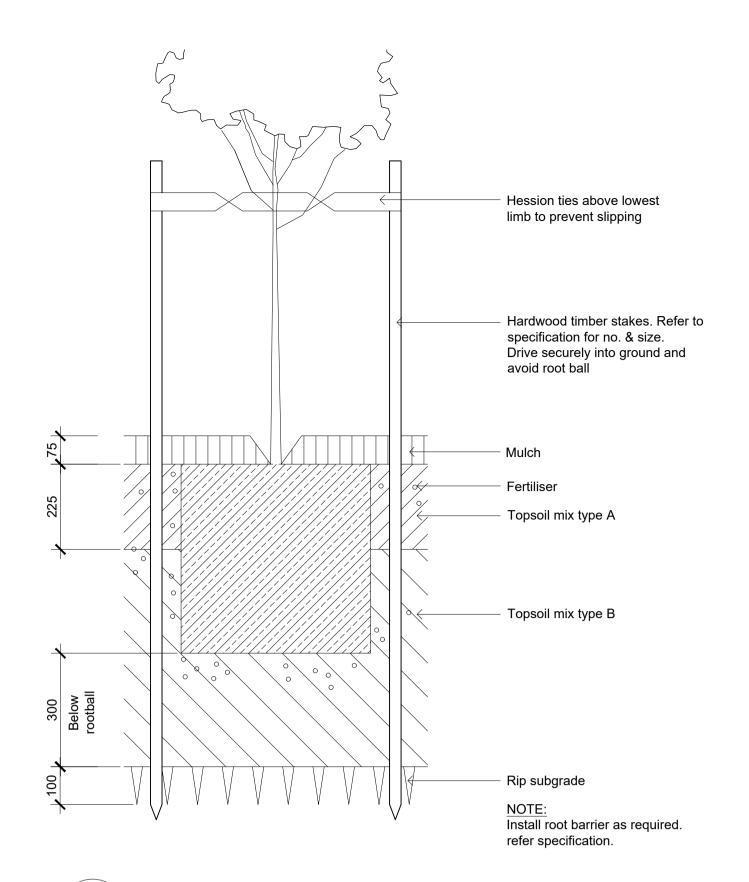
 0.5×0.5

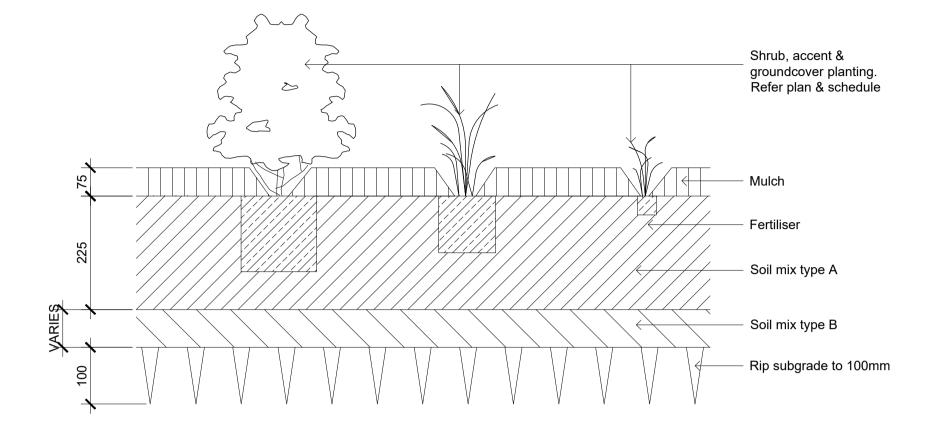
DEVELOPMENT APPLICATION **Drawing Number**

150mm

Tel: (61 2) 8332 5600 Fax: (61 2) 9698 2877

Weeroona PI, Nowra NSW 2541





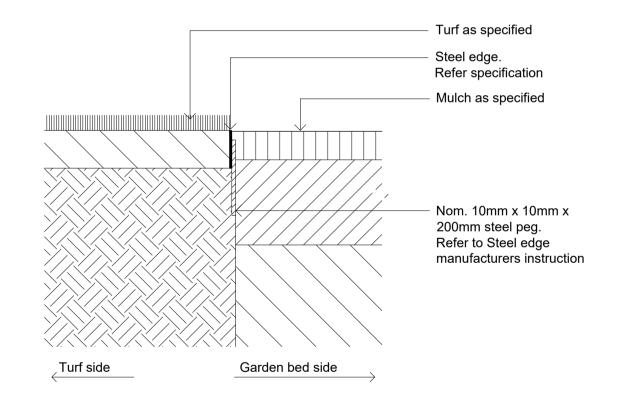
- Turf as specified Steel edge. Refer specification Mulch as specified Nom. 10mm x 10mm x 200mm steel peg. Refer to Steel edge manufacturers instruction Turf side Garden bed side

1 75-200L Tree planting on grade
501 1:10

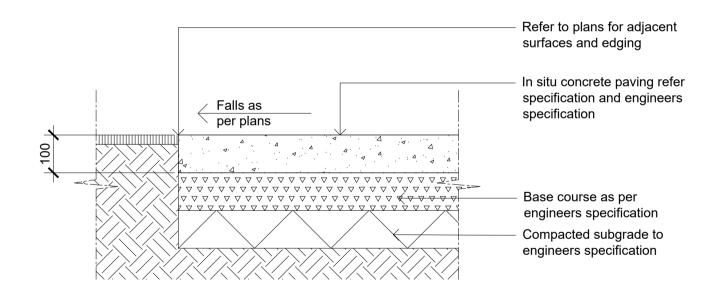
Detail shrub, accent & groundcover planting on grade

501 1:10

Typical steel edge 501 1:10







INSITU CONCRETE PAVING 501 SCALE 1:10

Legend

NOT FOR CONSTRUCTION

© 2023 Site Image (NSW) Pty Ltd ABN 44 801 262 380 as agent for Site Image NSW Partnership. All rights reserved. This drawing is copyright and shall not be reproduced or copied in any form or by any means (graphic, electronic or mechanical including photocopy) without the written permission of Site Image (NSW) Pty Ltd Any license, expressed or implied, to use this document for any purpose what so ever is restricted to the terms of the written agreement between Site Image (NSW) Pty Ltd and the instructing

The contractor shall check and verify all work on site (including work by others) before commencing the landscape installation. Any discrepancies are to be reported to the Project Manager or Landscape Architect prior to commencing work. Do not scale this drawing. Any required dimensions not shown shall be referred to the Landscape Architect for confirmation.

For Approval For Approval For Approval For Approval For Approval Preliminary A Preliminary Issue Revision Description

MJW RS 31.07.2023 MJW RS 13.07.2023 MJW RS 03.03.2023 MJW RS 24.02.2023 EN RS 20.02.2023 EN RS 30.01.2023 EN RS 16.01.2023 Drawn Check Date

Key Plan

SITE IMAGE Landscape Architects Level 1, 3-5 Baptist Street Redfern NSW 2016 Australia

Tel: (61 2) 8332 5600

Fax: (61 2) 9698 2877

www.siteimage.com.au

Nowra Private Hospital Ramsay Healthcare

Nowra Private Hospital Masterplan

Weeroona PI, Nowra NSW 2541

Drawing Name Landscape detail

DEVELOPMENT APPLICATION

Job Number Drawing Number SS22-5026

501 G